






2015 Q2



PUBLIC BUILDING COMMISSION

QUARTERLY STAFF REPORT







Richard J. Daley Center 50 W. Washington Street Room 200 Chicago, Illinois 60602 (312) 744-3090 Fax: (312) 744-8005 www.pbcchicago.com

BOARD OF COMMISSIONERS

Chairman RAHM EMANUEL Mayor City of Chicago

Treasurer
DR. BYRON T. BRAZIER
Pastor
Apostolic Church of God

MARTIN CABRERA, JR. Chief Executive Officer Cabrera Capital Markets, LLC

THOMAS J. KOTEL City of Chicago

JOSÉ MALDONADO, JR City of Chicago

TONI PRECKWINKLE President Cook County Board of Commissioners

ARNOLD RANDALL
General Superintendent
Forest Preserve District of Cook County

SAMUEL Wm. SAX Chairman Financial Relations, Inc.

MARIYANAT, SPYROPOULOS Commissioner Metropolitan Water Reclamation District of Greater Chicago

BRY AN TRAUBERT President Chicago Park District

DAVID J. VITALE President Chicago Board of Education

Executive Director FELICIA'S, DAMS

Secretary LORI ANN LYPSON

Assistant Secretary MEGHAN HARTE

Assistant Treasurer
TANYA FOUCHER-WEEKLEY

August 11, 2015

Members of the Board of the Public Building Commission:

I am pleased to provide you with the Public Building Commission's Quarterly Staff Report. The report is intended to communicate current project status and performance metrics on a regular basis. Because these reports offer cumulative performance data, this report reflects year-to-date statistics and accomplishments through Q2 2015.

As a public developer, we are entrusted with public resources and we understand the importance of this responsibility. This report reflects the highest level of accountability and transparency in managing and reporting how we spend these taxpayer-supported dollars.

The support we receive from our clients and community partners, and our cost and schedule controls, have allowed us to build upon a track record of completing projects on schedule and within budget. These projects have helped to stabilize neighborhoods and serve as a catalyst for more development that has reshaped and revitalized our communities.

These projects also have had a broader economic impact on the people who call these neighborhoods home because of the jobs created. The PBC is committed to economic sustainability and a diverse workforce that reflects the communities we serve and we are always striving to increase business participation on our projects.

We are also strongly committed to environmental sustainability and thanks to your leadership and advocacy, elements of sustainable design are included in every project we develop.

The projects we develop in close partnership with our clients are as diverse as the communities we serve. We currently have a portfolio of 18 active capital projects, including the Chinatown Branch Library, two new schools, eleven school additions or modernization projects and the installation of air conditioners at 35 CPS campuses. Our work also includes energy and technology projects across the city and Cook County.

Below you will find an overview of what is included in this report.

2015 Q2 Staff Report

- 1. Executive Summary Report
- 2. Program Cost Performance
- 3. Program Cost Effectiveness Report
- 4. Program Forecast & Project Status Report
- 5. Environmental Sustainability Report
- Economic Sustainability Report

The entire 2015 Q2 Staff Report can also be found on the PBC website at www.pbcchicago.com

Please do not hesitate to contact me if you would like additional information or if there are any questions I can answer about this report. Thank you for your continued interest and support.

Sincerely,

Felicia S. Davis Executive Director







2015 Q2 PUBLIC BUILDING COMMISSION QUARTERLY STAFF REPORT

1. Executive Summary Report







Richard J. Daley Center 50 W. Washington Street Room 200 Chicago, Illinois 60602 (312) 744-3090 Fax: (312) 744-8005 www.pbcchicago.com

Chairman
RAHM EMANUEL
Mayor
City of Chicago

Executive Director FELICIA'S, DAVIS

Executive Summary Report

Below are the highlights from the Q2 2015 Quarterly Staff Report

1. Executive Summary Report

The details included in Q2 2015 Staff Report are intended to communicate project status and performance metrics on PBC projects. The metrics are reported quarterly, culminating in the Year End Staff Report published each year.

2. Program Cost Performance

The PBC is committed to cost efficient delivery of our projects. We manage costs over the life of the project and work closely with our clients throughout the development of a project to ensure that only the funds necessary to complete a project are needed.

Multi-Year Program Cost Status Report

As of Q2 2015, the PBC's multi-year program authority exceeds \$1.7 billion for projects complete or in progress since 2011. Projects included in the multi-year program are trending under budget by **9.1%** representing a variance of **\$158 million** under the current budgets, inclusive of a limited number of scope revisions.

The PBC's budget to actual variance on active capital construction projects is 1%.

3. Program Cost Effectiveness Report

In addition to managing projects to approved budgets and delivering projects as good stewards of the public funds, the PBC also focuses on the management of change orders and indirect project costs to maximize cost effectiveness.

Construction Change Order Report

The approved Change Order % for recently completed projects and those currently in construction is **1.6%**. The projected change order % for these projects is **2.6%**. Projected Change Orders include those currently in process for approval as well as forecasted potential change orders. These rates are within the industry standard change order percentage of 3-5% for new municipal and educational construction work. The PBC's current program also includes renovation projects, which typically have a higher change order percentage than new construction.

Indirect Costs as a Percentage of Construction Costs

The PBC tracks all project costs throughout the life of a project, including Indirect Costs, also known as "soft costs" (Planning, Design Program and Project Management, Environmental Testing & Consulting) as well as all Construction Costs, also known as "hard costs" (Demolition, Site Prep, Utility Relocation, and General Construction.)

The PBC's Indirect Costs average **16.39%** of construction. This is consistently below the industry average of 25%.



Indirect Costs are particularly cost effective on large scale projects and programs. The PBC averages 13.63% of construction costs on projects where construction is \$50M or higher, 16.07% on projects where construction is \$20M-50M, and 22.83% on projects where construction is \$1M-\$20M. The larger the project, the lower the indirect costs.

Market Conditions Report

This report illustrates comparative costs of like buildings, thereby tracking market trends.

4. Program Forecast and Project Status Report

This report provides a detailed snapshot and look ahead of active projects and is sent to elected officials and other stakeholders monthly to provide current progress.

5. Environmental Sustainability Report

The PBC achieved LEED certification on one project during the second quarter of 2015: Hale Elementary School Addition (LEED Gold).

Through Q2 2015, PBC had achieved LEED Certification on **69** facilities, bringing the total number of LEED-certified, municipally-owned facilities to **89**. This surpasses Mayor Emanuel's goal of doubling the number of LEED-certified municipal buildings in the City more than a year ahead of schedule.

Additionally, the PBC remains committed to renewable energy strategies. To date, PBC has installed geothermal systems at 16 buildings, installed 75 solar thermal panels at 6 buildings, and building integrated photovoltaics or panels at 2 buildings with another 5 buildings made PV-ready.

6. Economic Sustainability Report

The PBC is committed to economic sustainability and includes provisions for Minority and Women Owned Business (M/WBE) Participation and Workforce (Equal Employment Opportunity) goals in our contracts. M/WBE and EEO Commitments and Hiring Goals are reported to the Board at the time of contract award. The PBC tracks compliance throughout the life of a project on both Construction and Professional Services contracts.

M/WBE Compliance for Projects Completed in Q2 2015

A combined total of **47.04%** M/WBE Participation has been achieved on four capital construction projects completed as of the second quarter: Chicago Children's Advocacy Center Addition and CPL YOUMedia Renovations (Legler, Sulzer, and Woodson), Woodson Regional Library Lighting & Ceiling, and Turf Field by National Teacher's Academy.

In addition to project level professional services, the PBC also tracks compliance on program-wide professional administrative services. These professional services are not project specific and include but are not limited to: Financial Services, Information Technology, Insurance Broker Services, Legal / IG, Office Management, Payroll, Staffing, and Property Management.

M/WBE Compliance Report for Professional Administrative Services Paid in 2015 A combined total of 61.03% M/WBE Participation was achieved on professional administrative services paid through Q2 2015.





2015 Q2 PUBLIC BUILDING COMMISSION QUARTERLY STAFF REPORT

2. Program Cost Performance







Last Revised 6/30/15 PBC Multi-Year Program Cost Status Report (without User Agency Budget)

USER AGENCY PROGRAM	PBC Original Budget (Formulation / Undertaking)	Current PBC Budget (Original + Approved Budget Revisions)	Current PBC Budget (Original + Revisions) 06/30/15	Variance Current Projection to Original Budget		ion to Variance Current Projection to Current Budget		Comments
	(1)	(2)	(3)	(4) = 1 - 3	3	(5) = 2 - 3		
Chicago Public Schools	1,296,580,819	1,298,241,866	1,170,509,033	126,071,786	9.72%	127,732,833	9.84%	
Other City of Chicago	33,856,038	35,725,280	34,780,068	(924,030)	-2.73%	945,212	2.65%	
Fire Department	37,122,409	37,622,409	34,290,690	2,831,719	7.63%	3,331,719	8.86%	
Public Libraries	64,820,866	68,294,594	65,390,268	(569,402)	-0.88%	2,904,326	4.25%	
Police Stations	41,438,872	41,438,872	36,456,291	4,982,581	12.02%	4,982,581	12.02%	
Park District	125,958,718	124,956,773	120,506,174	5,452,544	4.33%	4,450,599	3.56%	
Metropolitan Water Reclamation District	584,902	584,902	559,901	25,001	4.27%	25,001	4.27%	
Infrastructure & Technology Program	123,508,009	123,084,718	108,823,016	14,684,994	11.89%	14,261,702	11.59%	
Total	1,723,870,634	1,729,949,415	1,571,315,441	152,555,193	8.85%	158,633,973	9.17%	



Last Revised 6/30/15

ACTIVE CAPITAL CONSTRUCTION PROJECTS - COST STATUS REPORT (Without User Agency)

	PROJECT NAME	ТУРЕ	PBC Original Budget (Formulation / Undertaking)	Current PBC Budget (Original + Revisions) 06/30/15	Current Projection (Estimate at Completion) 06/30/15	Variance Current P Original Bu		Variance Current Pr Current Bud	•	Current Projected Opening	Project Status
			(1)	(2)	(3)	(4) = 1 - 3	3	(5) = 2 - 3	3		
	Turf Field by NTA	Site	5,600,000	4,600,000	4,600,000	1,000,000	17.86%	0	0.00%	2015	Original Budget Authority combined for a total \$13.9M for both Jones Renovation (completed in 2014) and NTA Turf Field. A Pending Budget Reallocation is in development to align the Budgets with Available TIF Funding. The Current PBC Budget for the Turf Field project will be revised to \$4.6M.
	Mt. Greenwood ES School Modular	New/Site	2,845,000	2,755,000	2,755,000	90,000	3.16%	-	0.00%	2015	Project in Construction
	Tonti ES School Modular	New/Site	1,990,000	1,990,000	1,990,000	-	0.00%	-	0.00%	2015	Project in Construction
	Dunne Technology Academy Modernization	New/Reno	11,000,000	9,800,000	9,800,000	1,200,000	10.91%	(0)	0.00%	2015	Project in Construction
v	Chicago Vocational Career Academy Renovation	Reno	75,000,000	75,000,000	75,000,000	(0)	0.00%	(0)	0.00%	2015	Project in Construction
Schools	Southwest Area School	New	48,000,000	48,000,000	44,524,865	3,475,135	7.24%	3,475,135	7.24%	2017	Project in Construction. Variance includes accounting for projected user agency costs (FF&E/Kitchen). Revised Budget pending.
Public S	Wildwood Elementary School Annex	New/Reno	14,428,000	14,428,000	14,428,000	0	0.00%	0	0.00%	2015	Project in Construction
Jo Pul	Oriole Park Elementary School Annex	New/Reno	15,731,455	15,731,455	15,731,455	(0)	0.00%	(0)	0.00%	2015	Project in Construction
Chicago	Payton College Prep High School Annex	New/Reno	20,000,000	20,000,000	20,000,000	0	0.00%	0	0.00%	2016	Project in Construction
	Lincoln Elementary School Annex	New/Reno	20,000,000	20,000,000	20,000,000	0	0.00%	0	0.00%	2015	Project in Construction
	Canty Elementary School Annex	New/Reno	17,289,747	17,289,747	17,289,747	(0)	0.00%	(0)	0.00%	2016	Project in Construction
	Jamieson Elementary School Annex	New/Reno	16,859,608	16,859,608	16,859,608	0	0.00%	0	0.00%	2016	Project in Construction
	Edwards Elementary School Annex (Partial Undertaking)	New/Reno	10,250,000	10,250,000	10,250,000	(0)	0.00%	(0)	0.00%	2016	Project in Design. Budget and EAC will be confirmed as final scope and design is complete. Full undertaking pending approval.
	CPS 2015 Window Air Conditioner Program	Reno	10,000,000	10,000,000	10,000,000	-	0.00%	-	0.00%	2015	Project in Design
	Southeast Area Elementary School (Undertaking)	New	35,000,000	38,551,047	38,551,047	(3,551,047)	-10.15%	0	0.00%	2016	Project in Construction
	Chicago Public Schools St	ıbtotal	303,993,810	305,254,857	301,779,722	2,214,088	0.73%	3,475,135	1.14%		
ity of iicago	Stockyards Bank Stabilization Project	Reno	195,000	195,000	195,000	-	0.00%	-	0.00%	2014	Phase I complete in 2014. Additional work to be completed in Spring 2015. Within current budget authority.
Chic	Lindblom Math and Science Academy Parking Lot	Site	2,468,000	2,468,000	2,468,000	0	0.00%	0	0.00%	2015	Project in Design
	Other City of Chicago St	ıbtotal	2,663,000	2,663,000	2,662,999	0	0.00%	0	0.00%	•	
C P C	Chinatown Branch Library	New	15,600,000	19,100,000	19,100,000	(3,500,000)	-22.44%	0	0.00%	2015	Project in Construction
	Chicago Public Library So	ıbtotal	15,600,000	19,100,000	19,100,000	(3,500,000)	-22.44%	0	0.00%		
MW	MWRD Energy Efficiency Program (Formulation)	Reno	584,902	584,902	559,901	25,001	4.27%	25,001	4.27%	TBD	Project in Planning
	MWRD St	ıbtotal	584,902	584,902	559,901	25,001	4.27%	25,001	4.27%		
	Total Active PBC Capital Construction Projects with S		322,841,712	327,602,759	324,102,623	(1,260,911)	-0.39%	3,500,136	1.07%		
	Formulation/Undertaking Bud	dgets'	, ,			Variance Current Proje Original Bud	ection to PBC	Variance Current Proje Revised Budo	ection to PBC		

- Report includes Active PBC Capital Construction Projects in Planning, Design, and Construction with approved Formulations and/or Undertakings.
 Revised budget includes client directed changes in scope
 Full Undertaking for Edwards pending BOE Approval



City of Chicago

Last Revised 6/30/15

ACTIVE INFRASTRUCTURE & TECHNOLOGY PROGRAM - COST STATUS REPORT (Without User Agency)

	PROJECT NAME	ТҮРЕ	PBC Original Budget (Formulation / Undertaking)	Current PBC Budget (Original + Revisions) 06/30/15	Current Projection (Estimate at Completion) 06/30/15	Variance Current P Original Bud		Variance Current P Current Bud		Current Projected Completion	Project Status
			(1)	(2)	(3)	(4) = 1 - 3	3	(5) = 2 - 3	3		
	OEMC CIP UT62 CFD Camera Install & Federation	Technology	126,000	126,000	126,000	-	0.00%	-	0.00%	2015	Project in Construction
	OEMC CIP UT63 DOF LPR Vehicle Camera Replacement Enhancements	Technology	1,517,146	1,517,146	1,517,146	-	0.00%	-	0.00%	2015	Project in Construction
	OEMC CIP UT68 2014 Ald. Camera Req 5	Technology	180,000	180,000	180,000	-	0.00%	-	0.00%	2015	Project in Construction
	OEMC CIP UT69 Bloomingdale Trail Surveillance	Technology	641,675	417,244	358,053	283,622	44.20%	59,191	14.19%	2015	Project in Construction
	OEMC CIP UT65 Bus Rapid Transit Surveillance	Technology	1,144,105	1,144,105	1,144,105	-	0.00%	-	0.00%	2015	Project in Construction
	OEMC CIP UT75 Public Safety System Maintenance & Repairs Phase II	Technology	600,000	600,000	599,000	1,000	0.17%	1,000	0.17%	2015	Project in Construction
2	OEMC CIP UT78 2015 Shotspotter Renewal Subscription	Technology	174,469	174,469	174,469	-	0.00%	-	0.00%	2015	Project in Construction
	OEMC CIP UT79 MP Room Upgrade Phase II	Technology	185,000	185,000	184,748	252	0.14%	252	0.14%	2015	Project in Construction
5	OEMC CIP UT82 Video/Voice Cloud Storage	Technology	1,250,000	1,250,000	1,250,000	-	0.00%	-	0.00%	2016	Project in Planning
5	OEMC CIP UT83 Camera Maintenance Repair Phase 3	Technology	1,085,869	1,085,869	1,001,240	84,629	7.79%	84,629	7.79%	2015	Project in Construction
	OEMC CIP UT84 Camera Replacement Phase IV	Technology	2,500,000	2,500,000	2,067,388	432,612	17.30%	432,612	17.30%	2016	Project in Planning
	OEMC CIP UT85 OVS Lakeshore Fiber	Technology	1,000,000	1,000,000	1,000,000	-	0.00%	-	0.00%	2015	Project in Design
	OEMC CIP UT55 OVS Security Camera Network Maintenance	Technology	5,998,500	6,798,500	6,797,483	(798,983)	-13.32%	1,017	0.01%	2015	Project in Construction
	OEMC CIP UT59 OVS Camera Cover Enhancements	Technology	2,500,000	2,500,000	2,500,000	(0)	0.00%	(0)	0.00%	2015	Project in Construction
	OEMC CIP UT60 Harden OVS Fiber Route	Technology	1,200,000	973,800	950,484	249,516	20.79%	23,316	2.39%	2015	Project in Construction
	OEMC CIP UT61 CFD Bandwidth Enhancement	Technology	916,000	916,000	895,892	20,108	2.20%	20,108	2.20%	2015	Project in Construction
	City of Chicago Subtotal		21,018,764	21,368,133	20,746,008	272,756	1.30%	622,125	2.91%		
Σ	Prospect Avenue Transit Access Improvement Project (Clarendon Hills)	Infrastructure	250,000	250,000	249,910	90	0.04%	90	0.04%	TBD	Project in Planning
	Village of Clarendon Hills Subtotal		250,000	250,000	249,910	90	0.04%	90	0.04%		
	Total Active PBC Infrastructure & Technology Program Signed Formulation and/or Undertak			21,618,133	20,995,918	272,846	1.28%	622,215	2.88%		
	Notes:					Variance Current Proje Original Bude		Variance Current Proje Revised Bud			

^{1.} Report includes Active PBC Infrastructure & Technology Program Projects in Planning, Design, and Construction with approved Formulations and/or Undertakings 2. Revised budget includes client directed changes in scope





2015 Q2 PUBLIC BUILDING COMMISSION QUARTERLY STAFF REPORT

3. Program Cost Effectiveness Report





Construction Change Order Percentage, Q2 2015 Report January 1, 2014 Through Current (6/30/15)



Public Building Commission of Chicago • Richard J. Daley Center • 50 West Washington, Room 200 • Chicago, Illinois 60602 • Tel: 312-744-3090 • Fax:312-744-8005

Project	Original Contract Award (Including Contingency & Allowance)	Original Base Construction Amount	Approved Changes	Approved Change % from Original Base Construction Value	Projected Changes	Total Approved and Projected Changes	Projected Change % from Original Base Construction Value
Chicago Public Schools New Construction					_		
Southeast Area Elementary School	\$ 30,027,665.00	\$ 28,702,665.00	\$ -	0.0%	\$ 75,246.00	\$ 75,246.00	0.3%
Southwest Area Elementary School	\$ 35,987,000.00	\$ 34,387,000.00	\$ -	0.0%	\$ -	\$ -	0.0%
Subtotal	\$ 66,014,665.00	\$ 63,089,665.00	\$ -	0.0%	\$ 75,246.00	\$ 75,246.00	0.1%
Chicago Public Schools Linked Annexes & Addition	ons						
Bell ES Addition	\$ 7,256,000.00	\$ 6,946,000.00	\$ 223,804.00	3.2%	\$ -	\$ 223,804.00	3.2%
Coonley ES Addition	\$ 10,777,000.00	\$ 10,452,000.00	\$ 307,666.00	2.9%	\$ 17,800.00	\$ 325,466.00	3.1%
Oriole Park ES Annex	\$ 11,889,000.00	\$ 11,439,000.00	\$ -	0.0%	\$ 71,499.00	\$ 71,499.00	0.6%
Wildwood ES Annex	\$ 10,618,000.00	\$ 10,168,000.00	\$ 26,152.00	0.3%	\$ 74,811.00	\$ 100,963.00	1.0%
Lincoln ES Annex	\$ 14,020,000.00	\$ 13,370,000.00	\$ 23,441.00	0.2%	\$ 363,101.00	\$ 386,542.00	2.9%
Payton HS Annex	\$ 13,462,000.00	\$ 12,712,000.00	\$ 60,102.00	0.5%	\$ 295,685.00	\$ 355,787.00	2.8%
Dunne Tech Academy Modernization (Scope A)	\$ 4,842,000.00	\$ 4,492,000.00	\$ -	0.0%	\$ 402,880.00	\$ 402,880.00	9.0%
Canty ES Annex	\$ 13,262,800.00	\$ 12,937,800.00		0.0%	\$ -	\$ -	0.0%
Jamieson ES Annex	\$ 12,989,000.00	\$ 12,489,000.00	\$ -	0.0%	\$ -	\$ -	0.0%
Subtotal	\$ 99,115,800.00	\$ 95,005,800.00	\$ 641,165.00	0.7%	\$ 1,225,776.00	\$ 1,866,941.00	2.0%
Chicago Public Schools Renovation							
Jones College Prep Reno Existing HS - Phase I	\$ 2,864,000.00	\$ 2,564,000.00	\$ 177,754.00	6.9%	\$ 1,259.00	\$ 179,013.00	7.0%
Jones College Prep Reno Existing HS - Phase II	\$ 3,699,800.00	\$ 3,549,800.00	\$ 65,840.00	1.9%	\$ -	\$ 65,840.00	1.9%
Chicago Vocational Career Academy (Phase I)	\$ 55,764,000.00	\$ 50,974,000.00	\$ 893,785.00	1.8%	\$ 1,180,365.00	\$ 2,074,150.00	4.1%
Dunne Tech Academy Modernization (Scope B)	\$ 1,488,014.00	\$ 1,488,014.00		0.0%	\$ -	\$ -	0.0%
Subtotal	\$ 63,815,814.00	\$ 58,575,814.00	\$ 1,137,379.00	1.9%	\$ 1,181,624.00	\$ 2,319,003.00	4.0%
Chicago Public Schools Site Development							
Turf Field by NTA	\$ 3,149,570.00			15.7%		\$ 461,583.00	16.2%
Mt. Greenwood ES Modular	\$ 2,287,900.00	\$ 2,187,900.00		0.0%	,	\$ 14,268.00	0.7%
Tonti ES 2015 Modular	\$ 1,551,644.00	·		0.0%	\$ -	-	0.0%
Subtotal	\$ 6,989,114.00	\$ 6,504,114.00	\$ 447,273.00	6.9%	\$ 28,578.00	\$ 475,851.00	7.3%
Public Libraries							
Albany Park Branch Library	\$ 7,915,000.00		,	7.0%	\$ 41,579.00	\$ 567,124.00	7.5%
Chinatown Branch Library (Design Build)	\$ 10,000,000.00	\$ 8,452,600.00	\$ 820,490.68	9.7%	\$ 55,566.00	\$ 876,056.68	10.4%
Subtotal	\$ 17,915,000.00	\$ 15,967,600.00	\$ 1,346,035.68	8.4%	\$ 97,145.00	\$ 1,443,180.68	9.0%
Other City of Chicago					_		
Chicago Children's Advocacy Center Addition	\$ 7,145,034.00	\$ 6,845,034.00	\$ 276,747.00	4.0%	\$ 55,437.00	\$ 332,184.00	4.9%
Subtotal	\$ 7,145,034.00	\$ 6,845,034.00	\$ 276,747.00	4.0%	\$ 55,437.00	\$ 332,184.00	4.9%
Total	\$ 260,995,427.00	\$ 245,988,027.00	\$ 3,848,599.68	1.6%	\$ 2,663,806.00	\$ 6,512,405.68	2.6%


Data Source:

Budget Control System (Primavera Contract Management) as of the 6/30/2015 Data Date

Note:

^{1.)} Report includes projects substantially complete as of January 2014 through June 30, 2015 as well as any projects currently under construction

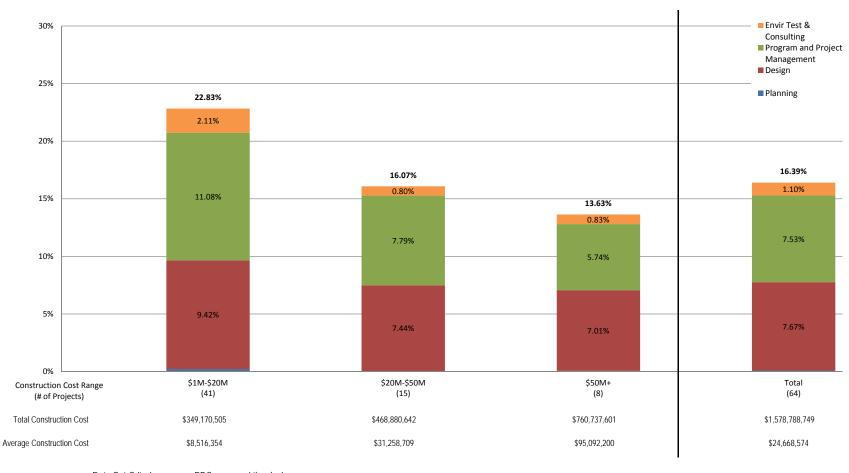
^{2.)} Report does not include JOC and Technology projects



Program Cost Effectiveness Report (02 2015) Indirect Costs as a Percentage of Construction Costs (by cost range)



Public Building Commission of Chicago · Richard J. Daley Center · 50 West Washington, Room 200 · Chicago, Illinois 60602 · Tel: 312-744-3090 · Fax: 312-744-8005



Data Set Criteria: PBC managed the design

Total construction value is greater than \$1,000,000

Substantial completion achieved prior to the 6/30/15 Data Date

Data Source: Budget Control System (Primavera Contract Management) EAC as of the 6/30/15 Data Date

Note: Indirect Costs = Planning (1.01-1.07), Envir. Test & Consulting (3.01, 3.03, 3.07), Design (4.01-4.11, 4.13), Program and Project Management (5.01-5.10) including PBC Adminis

Construction Costs = Demolition (2.09), Utility Relocation (2.11), Site Prep. (3.06), and General Construction (6.01 - 6.10)


Program Cost Effectiveness Report (02 2015) Indirect Costs Project List



Public Building Commission of Chicago · Richard J. Daley Center · 50 West Washington, Room 200 · Chicago, Illinois 60602 · Tel: 312-744-3090 · Fax: 312-744-8005

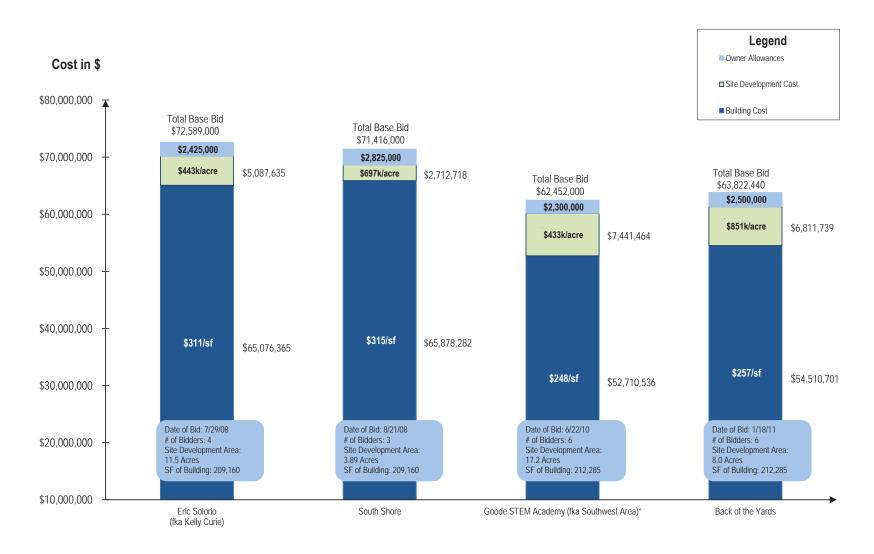
\$50M+ Construction Cost Projects	\$20-50M Construction Cost Projects	\$1-20M Construction Cost Projects
1 Westinghouse Replacement High School	1 Ogden International School of Chicago	1 Vehicle Maintenance Facility
2 South Shore High School	2 Gwendolyn Brooks HS Additions (Southside Area HS)	2 Sauganash Elementary School Addition
3 Kelly Curie Gage Park High School (Solario Academy)	3 Langston Hughes/Davis Developmental Replacement ES	3 Garvy Elementary School Addition
4 31st Street Harbor	4 Southwest Area Middle School (Hernandez Middle School)	4 Engine Company 109
5 Southwest Area High School (Goode STEM Academy)	5 Belmont Cragin Elementary School (Prieto Math & Science Academy)	5 Wellington ES Renovation (Marvin Camras ES)
6 Jones College Prep Replacement HS	6 23rd District Police Station	6 Taylor-Lauridsen Field House and Park
7 Back of the Yards College Prep HS and Library	7 9th District Police Station	7 Mt. Greenwood ES Linked Annex
8 CPS School Investment Program	8 Brighton Park II Area Elementary School (Shields Middle School)	8 Marshall School Campus Park
	9 Brighton Park I Area Elementary School (Calmeca Academy)	9 Richard M. Daley Branch Library (West Humboldt Branch Library)
	10 Mark T. Skinner Replacement School	10 Jesse Owens Field House and Park
	11 Boone Clinton Area Elementary School (West Ridge ES)	11 Little Village / Marshall Square Branch Library
	12 Lee/Pasteur/Hurley Area Elementary School (Azuela ES)	12 Greater Grand Crossing Branch Library
	13 Avondale Irving Park Area Elementary School (Lorca ES)	13 Collins High School Renovation
	14 Powell Paideia Academy	14 Haas Field House
	15 12th District Police Station	15 Dunning Branch Library
		16 Valley Forge Field House
		17 Norwood Park Senior Center
		18 Bontemps School Campus Park
		19 Engine Company 16
		20 Michael Reese Hospital Demolition
		21 Edgebrook Elementary School Addition
		22 Air Force Academy
		23 Douglas Park Turf
		24 Humboldt Park Library Renovation and Addition
		25 Rosenblum Park Redevelopment
		26 Onahan Elementary School Linked Annex
		27 Durkin Elementary School Linked Annex
		28 Henderson Elementary School Renovation
		29 Peck Elementary School Renovation
		30 Stevenson Elementary School Linked Annex
		31 Edgewater Branch Library
		32 2013 CPS Modular Program
		33 Ping Tom Memorial Park Field House
		34 Hale Elementary School Linked Annex
		35 Edison Elementary School Linked Annex
		36 Bell Elementary School Addition
		37 Jones College Preparatory High School Renovation
		38 Albany Park Branch Library
		39 Coonley Elementary School Addition
		40 Chicago Children's Advocacy Center Addition
		41 Turf Field by National Teacher's Academy

Date Printed: 7/21/20153:22 PM 00000-02-05-05-01 03d_RP_PBC_IndirectCostsProjectListV1_Q22015



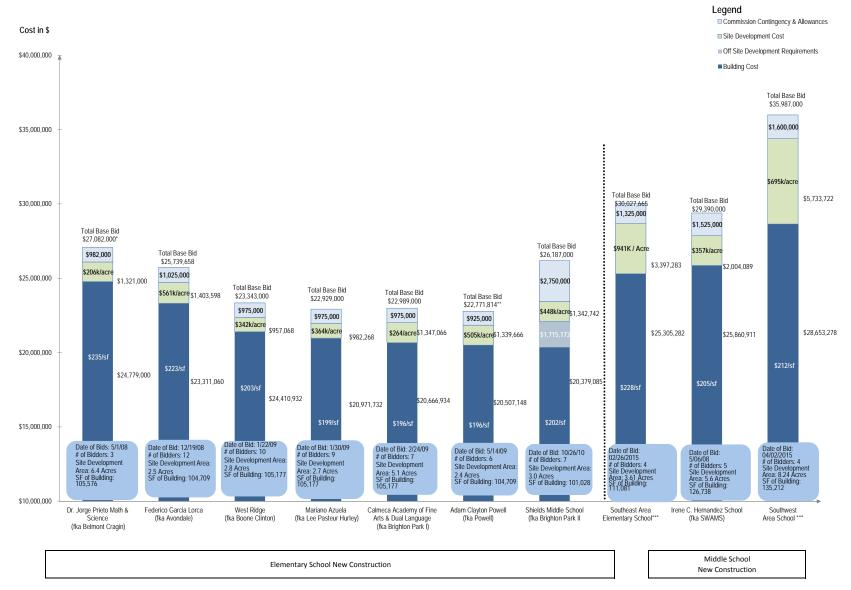
Market Conditions Report - Prototype High Schools (Q2 2015)





Market Conditions Report - CPS New Construction Elementary / Middle Schools (Q2 2015)





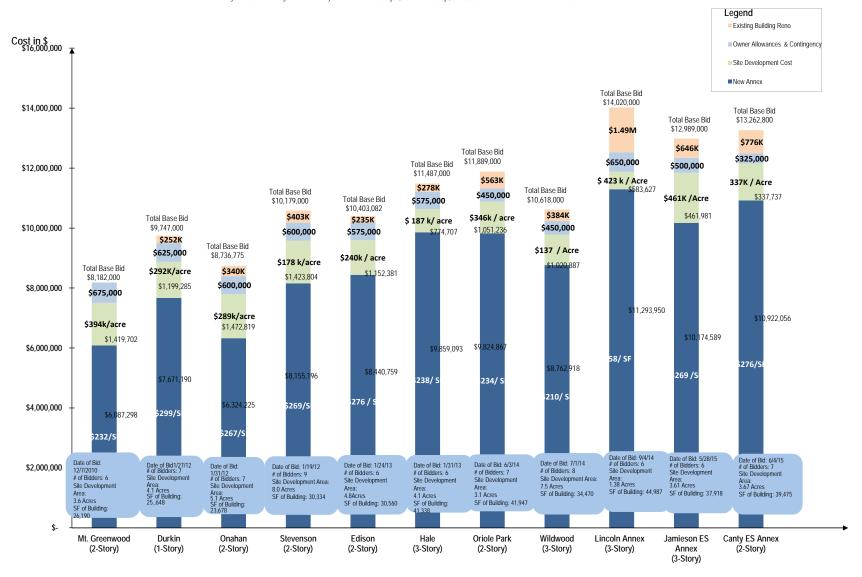
^{*}Includes \$188K allowance for project acceleration acceleration

^{**}Total base bid of \$26,000,000 includes \$3,228,186 for site preparation and was adjusted in this report for comparison purposes to \$22,771,814.

^{***}Represents larger elementary school design developed with new CPS program standards

Market Conditions Report - Elementary School Annexes (Q2 2015)





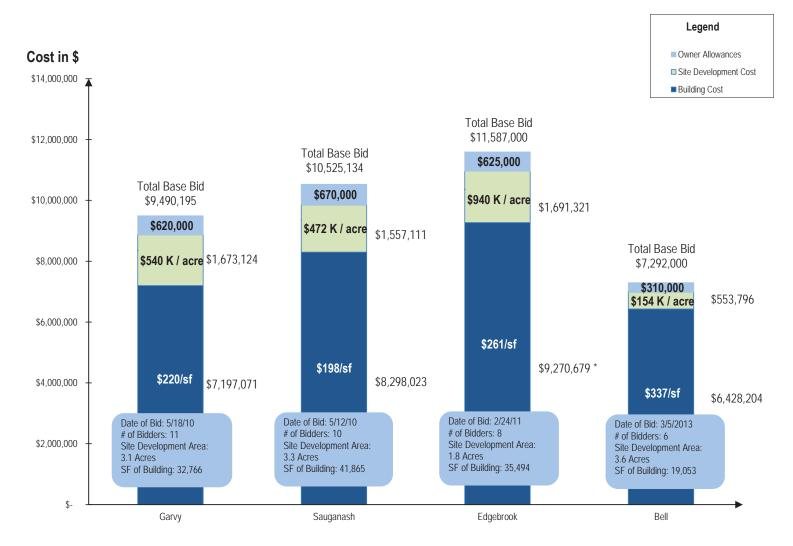
^{*} Caisson work is included in the Mt. Greenwood Site Development cost.

^{*} New CPS Design Standards developed by CPS and PBC for Oriole Park, Wildwood, and Lincoln Annexes

^{*} Lincoln Annex SF costs include structural & vertical enclosure requirements for rooftop playground, rooftop chiller, landmark building enhancements and caisson foundation system

Market Conditions Report - Elementary School Additions (Q2 2015)



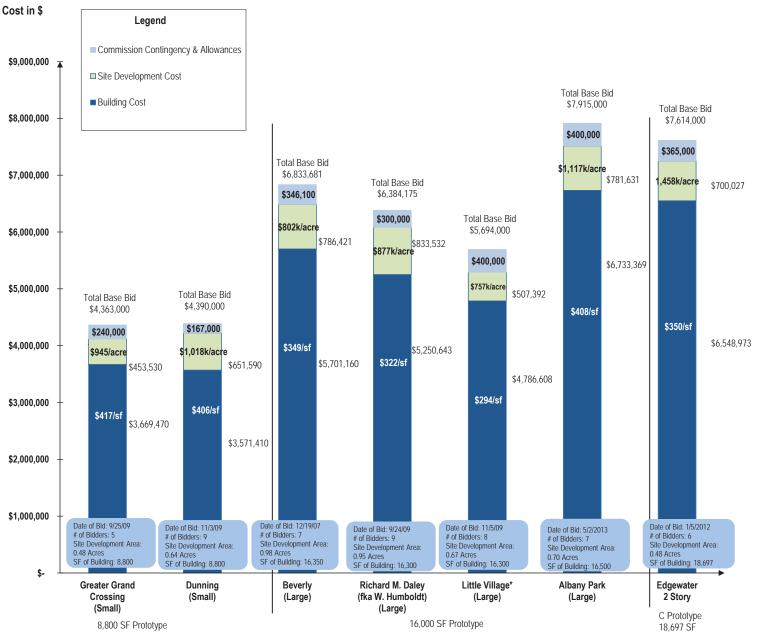


^{*} Includes caisson foundation system.

^{**} Additions are not prototypical, therefore they have variance in square footage.

Market Conditions Report - Prototype Libraries (Q2 2015)

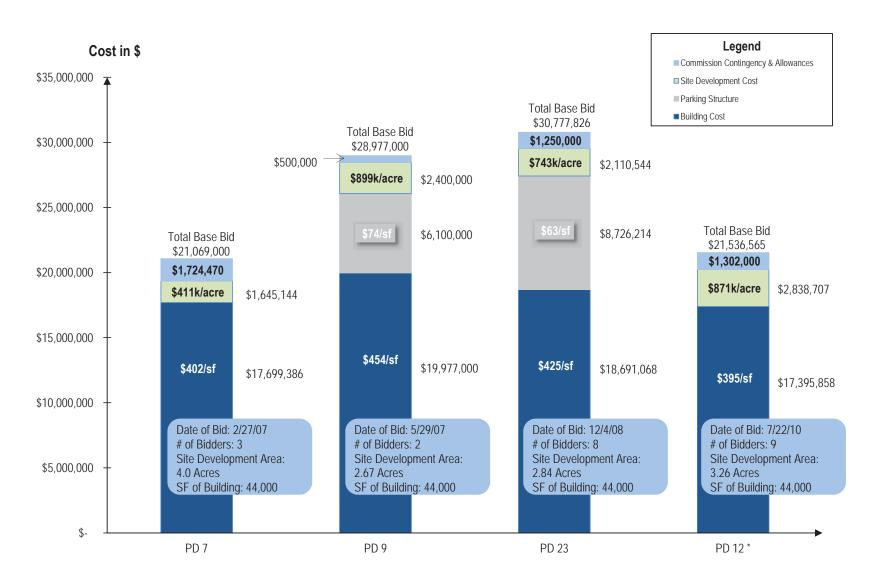




^{*} Cost/sf artificially low due to signifigant infrastructure, site development, and resources shared with adjacent Engine Company 109 as part of the Little Village Library / EC109 Campus.

Market Conditions Report -Prototype Police Stations (Q2 2015)

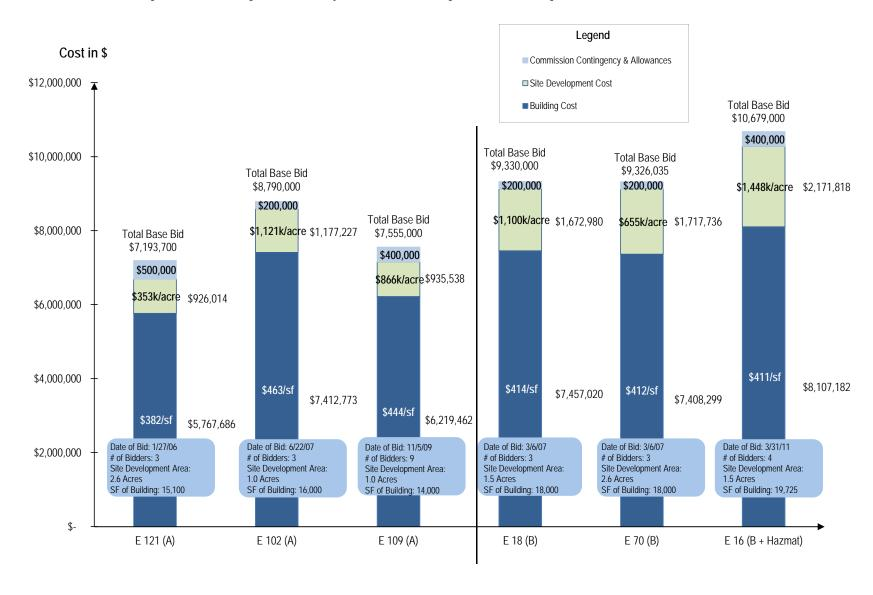




^{*} Includes geothermal and rainwater harvesting and communication tower technology.

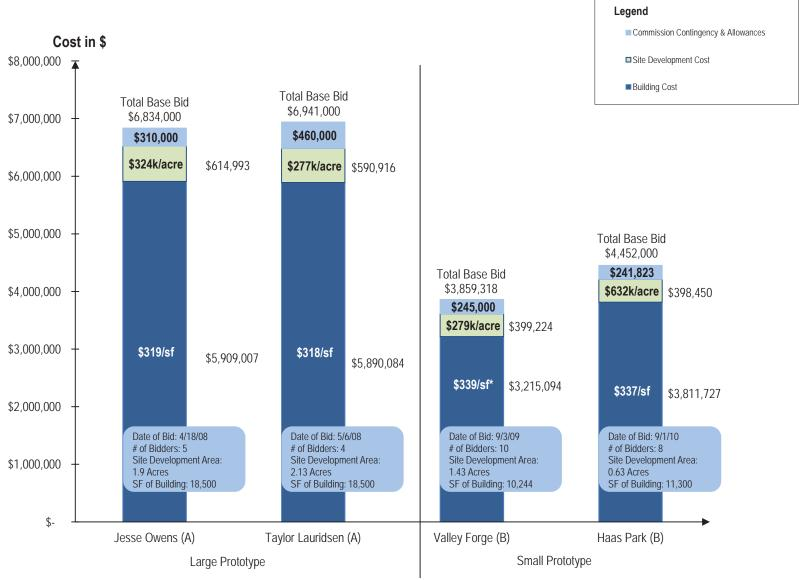
Market Conditions Report - Prototype Fire Houses (Q2 2015)





Market Conditions Report - Prototype Fieldhouses (Q2 2015)





^{*} Includes change order of \$25/sf for geothermal and rain harvesting systems.





2015 Q2 PUBLIC BUILDING COMMISSION QUARTERLY STAFF REPORT

4. Program Forecast and Project Status Report





June 2015 Monthly Report Program Forecast (Data Date: 06/30/15)





Public Building Commission of Chicago • Richard J. Daley Center • 50 West Washington St, Room 200 • Chicago, IL 60602 • Phone: 312.744.3090 • Fax: 312.744.8005

	1				T			
Project Name	Address	Ward	Issue for Bid	Award Date	Construction Phase Start (Notice to Proceed)	Construction Phase Finish (Scheduled Substantial Completion)	Opening	
CONSTRUCTION								
Stockyards Bank Stabilization Project	4146 S. Halsted St.	11	N/A	N/A	9/29/2014	12/15/2014 (Phase I) June 2015 (Phase II - Projected)	N/A	
Retrofit One	Multiple Locations	Mult.	N/A	N/A	April 2014	April 2015	June 2015 (Total Program S/C)	
Woodson Regional Library Interior Renovations - Ceiling and Light Fixtures	9525 S. Halsted St.	21	N/A	N/A	11/26/2014	5/12/2015	N/A	
Turf Field by NTA	West 23rd Street and Dearborn Street	3	4/8/2014	5/15/2014	05/30/2014	6/30/2015	Summer 2015	
Chicago Vocational Career Academy Renovation (CVCA) Phase II	2100 E. 87th St.	8	N/A	N/A	February 2015 (Abatement)	July 2015 (Abatement)	N/A	
Chinatown Branch Library (Design-Build)	2100 S. Wentworth Ave.	25	2/11/2013 (Design Build Procurement)	8/21/2013 (Design Build Procurement)	1/29/14* (NTP Issued)	7/31/2015	Summer 2015 (Pending Client Move In)	
Oriole Park Elementary School Annex	5424 N. Oketo Ave.	41	5/6/2014	6/11/2014	7/02/2014	7/17/15 Annex 8/18/2015 - Existing Reno (S/C) 8/28/2015 - Site	September 2015	
Wildwood World Magnet School Annex	6950 N. Hiawatha Ave.	41	6/3/2014	7/8/2014	07/21/2014	8/4/15 - Annex (S/C) 8/18/15 - Interior Renovation 8/28/15 - Site	September 2015	
Lincoln Elementary School Annex	615 W. Kemper Pl.	43	7/29/2014	9/9/2014	9/26/2014	8/21/2015 - Annex (S/C - Proj.) 12/31/2015 - Elevator & Site	September 2015	
Dunne Technology Academy Modernization (Interior Reno - Scope B)	10845 S. Union Ave.	34	4/20/2015	5/19/2015	6/22/2015	8/21/2015	September 2015	
Mt. Greenwood Elementary School Modular	3349 W. 108th Street	19	3/23/2015	5/18/2015	5/28/2015	8/24/15 - Modular (S/C) 9/7/15 - Sitework, Landscape + Playground	September 2015	
Tonti Elementary School Modular	3352 W 59th St.	23	5/29/2015	6/10/2015	6/18/2015	8/31/15 - Modular (S/C) 9/7/15 - Sitework, PROW + Landscaping	September 2015	
Dunne Technology Academy Modernization (New Annex - Scope A)	10845 S. Union Ave.	34	2/13/2015	3/26/2015	4/14/2015	9/5/15- Early Site Develop. 11/20/15 - Annex (S/C) 12/31/15 - Elevator	January 2016	
Walter Payton College Preparatory High School Annex	1034 N. Wells St.	27	8/28/2014	10/2/2014	11/4/2014	February 2016 - Annex (S/C) March 2016- Interior Reno (Projected Revision) 7/1/2016 - Site	TBD	
Southeast Area Elementary School	3930 East 105th Street	10	2/3/2015	3/10/2015	4/2/2015	6/3/16 - New Building (S/C) 8/5/16 - Parking / PROW	Fall 2016	
Canty Elementary School Annex	3740 N. Panama Ave.	38	5/7/2015	6/10/2015	6/24/2015	June 2016 - Annex (S/C) July 2016 - Modular Disconnect August 2016 - Interior Reno + Site	Fall 2016	
Jamieson Elementary School Annex	5650 N. Mozart St.	40	4/22/2015	6/10/2015	7/1/2015	July 2016 - Vertical Construction and Mod Disconnect August 2016 - Renovation (SC) and Site Development Work	Fall 2016	
Southwest Area School	6018 S. Karlov Ave.	23	3/3/2015	4/14/2015	5/12/2015	October 2015 - Athletic Fields December 2016 - New Bldg (S/C), Site + PROW	TBD	
DESIGN								
CPS 2015 Window Air Conditioner Project	Multiple Locations	Mult.	5/26/2015	6/26/2015	7/1/2015	8/21/2015	Fall 2015	
Lindblom Math and Science Academy Parking Lot	6100 S. Winchester Ave.	16	N/A	N/A	August 2015	November 2015	Fall 2015	
Edwards Elementary School Annex and Renovations (Construction Management - CM)	4815 S. Karlov Ave.	14	O2 2015 (Bid Packages by CM)	N/A	7/14/2015	May 2016 - Annex June / July 2016 - Building Reno / Mod Removal	Fall 2016	
PLANNING								
MWRD Energy Efficiency Program	Multiple Locations	N/A	TBD	TBD	TBD	TBD	TBD	
Clarendon Hills Prospect Avenue Transit Access Improvement	Clarendon Hills	N/A	TBD	TBD	TBD	TBD	TBD	

Italicized Dates are Projected

The projects listed below are in Pre-Planning and not included in the list above:


3 City of Chicago Projects 6 Integrated Surveillance System Projects 1 Chicago Public Library Project 3 Chicago Public Schools Projects 1 Municipality Project 1 Cook County Projects




Public Building Commission of Chicago


Monthly Project Status Report: June 30, 2015













Individual Project Listings

nicage	o Public Schools	
5750	Canty Elementary School Annex	4
5620	Chicago Vocational Career Academy (CVCA)	Ę
5900	CPS 2015 Window Air Conditioner Program	6
5440	Dunne Technology Academy Modernization Project	7
5770	Edwards Elementary School Annex and Renovations	8
5760	Jamieson Elementary School Annex	ç
5740	Lincoln Elementary School Annex	10
9110	Mt. Greenwood Elementary School Modular	11
5720	Oriole Park Elementary School Annex	12
)5311	Southeast Area Elementary School	13
)5660	Southwest Area School	14
9120	Tonti Elementary School Modular	15
5268	Turf Field by NTA	16
5730	Walter Payton College Preparatory High School Annex	17
)5710	Wildwood World Magnet School Annex	18
City of	Chicago	
)4415	Lindblom Math and Science Academy Parking Lot	19
4970	OEMC CIP UT54: Security Camera Life Cycle Replacements	20
4990	OEMC CIP UT59: OVS Camera Coverage Enhancements	21
4095	OEMC CIP UT63: DOF LPR Vehicle Camera Replacement Enhancements	22
)4165	OEMC CIP UT65: Bus Rapid Transit Surveillance	23
4305	OEMC CIP UT84: Camera End of Life Replacement Phase IV	24
)4315	OEMC CIP UT85: OVS Lakeshore Fiber Routes	25
)4292	Retrofit One	26
)4425	Stockyards Bank Stabilization Project	27
Chicago	o Public Library	
8150	Chinatown Branch Library	28
8075	Woodson Regional Library Interior Renovations – Ceiling & Light Fixtures	29
/letrop	olitan Water Reclamation District of Chicago	
4030	MWRD Energy Efficiency Program	30
Others		
0010	Clarendon Hills Prospect Avenue Transit Access Improvement Project	31

Canty Elementary School Annex

Last Updated: Jun 30, 2015 **Address:** Existing

Location:3740 N. Panama Ave.Ward & Alderman:38 - Nicholas SposatoIL Rep & District:19 - Robert F MartwickIL Senator & District:10 - John G. Mulroe



Project Number: 05750

County Board District & Commissioner: Peter N. Silvestri, 9th District

Community Area & Area Name: Dunning City: Dunning

Project Description

The project includes the development of an approximately 38,000 SF Annex and site development. The annex will include 16 classrooms with a lunchroom/multi-purpose room and a hybrid kitchen.

The existing school kitchen will be repurposed to a classroom. The existing play lot will be replaced with a new play lot on the western portion of the site. The existing modulars will be removed when Annex is complete.



Project Participants

Project Manager: Architect of Record: General Contractor: Ryan Forristall Smith Harding JV Friedler Construction

PM Status Report Phase: Construction Phase Percent Complete 0%

NTP was issued to the General Contractor on June 24th, 2015. Pre-Construction activities are in progress.

Project Milestone	Start Date	End Date	Status
Land Acquisition:			N/A
Demolition:			N/A
Public Right of Way Amendments:			N/A
Site Preparation:			N/A
Design:	10/06/14	04/15/15	Complete
Bid and Award:	05/07/15	06/10/15	Complete
Construction:	06/24/15	06/24/16	Underway (Reno & Site: August 2016)
Facility Opening:	09/06/16		Fall 2016

Chicago Vocational Career Academy (CVCA)

Jun 30, 2015 Last Updated: Address: Existing 2100 E. 87th St. Location: 08 - Michelle Harris Ward & Alderman:

IL Rep & District: 33 - Marcus C. Evans, Jr. **IL Senator & District:** 17 - Donne E. Trotter



05620 **Project Number:**

County Board District & Commissioner: Jerry Butler, 3rd District

Community Area & Area Name: Avalon Park Chicago

Project Description

The Project implements the redevelopment of the existing Chicago Vocational Career Academy (CVCA) school and will consist of the abatement and demolition of the Anthony Wing, interior renovations of the built 1940 existing facility, MEP upgrades including to the central plant, exterior façade repairs, roof replacements, landscaping, right-of-way improvements, along with site development with restoration work. Program renovations will be provided in support of STEM (Science, Technology, Engineering, and Math) and Career-to-Education (CTE) programs (Navistar, Culinary, Cosmetology, Carpentry, Allied Health, and Horticulture). Site development includes environmental management, civil and landscape work.



Project Participants

Project Manager: Ph. I: James Holland; Ph. II: Manny Lopez Architect of Record: **DLR Group**

Ph. I: Sollitt/Oakley JV; Ph. II: Leopardo

General Contractor:

PM Status Report Phase: Construction Phase Percent Complete Ph. I: 99% Ph. II: 99%

Ph. I: Contractor achieved Substantial Completion on 01/23/15. Punch list work is ongoing. Ph. II: Abatement work at the Anthony Wing was completed on 6/26/15. Environmental basement work and building work will be completed by 7/10/15. Remaining Phase II Work (Demolition, Site Improvements, and Greenhouse) on hold per CPS.

Project Milestone	Start Date	End Date	Status
Land Acquisition:			N/A
Demolition:	10/02/15	11/24/15	On Hold per Owner's Directive on 6/9/15
Public Right of Way Amendments:			N/A
Site Preparation:			N/A
Design:	04/26/13	12/15/14	Complete (Both Phases)
Bid and Award:	01/17/14	02/12/14	Complete (Both Phases)
Construction:	03/04/14	12/07/15	Ph. I: Complete; Ph. II: In Progress
Facility Opening:	12/07/15		N/A

CPS 2015 Window Air Conditioner Program

Last Updated: Jun 30, 2015
Address: Existing
Location: Multiple Location

Location:Multiple LocationsWard & Alderman:0 - Multiple LocationsIL Rep & District:0 - Multiple LocationsIL Senator & District:0 - Multiple Locations



Project Number: 05900

County Board District & Commissioner: Multiple Locations
Community Area & Area Name: Multiple Locations
City: Chicago

Project Description

The Project includes the furnishing and installation of an estimated 300 replacement Window Air Conditioning units ("ACs") and an estimated 1,114 new ACs at 35 schools. ACs will be installed in exiting panels (where appropriate for replacement ACs) or new panels and hardware fabricated and installed in accordance with CPS standards. Project includes providing electrical infrastructure and upgrading electrical infrastructure and service as required to bring power to the ACs. Work to be performed in conformity with CPS construction standards (including standards for environmental abatement as required).

Project Participants

Project Manager: Kerl LaJeune
Architect of Record: A: SMNG-A; B: Legat; C: FGM
General Contractor: A & B: Broadway Electric; C: Blinderman

PM Status Report Phase: Design Phase Percent Complete 100%

Bid phase is complete and Notice of Awards have been issued. The contractors are working through submittal requirements for licenses, certificates, and insurance. Permits in progress. Construction scheduled to begin in July with completion scheduled for August 2015.

Project Milestone	Start Date	End Date	Status
Land Acquisition:			N/A
Demolition:			N/A
Public Right of Way Amendments:			N/A
Site Preparation:			N/A
Design:	03/20/15	05/20/15	Complete
Bid and Award:	05/26/15	06/26/15	Complete
Construction:	07/01/15	08/21/15	Projected
Facility Opening:	09/08/15		Fall 2015

Dunne Technology Academy Modernization Project

Last Updated: Jun 30, 2015 Address: Existing

Location: 10845 S. Union Ave.
Ward & Alderman: 34 - Carrie M. Austin
IL Rep & District: 28 - Robert "Bob" Rita
IL Senator & District: 14 - Emil Jones, III



Project Number: 05440

County Board District & Commissioner: Deborah Sims, 5th District

Community Area & Area Name: Roseland City: Chicago

Project Description

The addition is planned as a one-story Annex with a two-story link to the existing school and includes site development work and renovations of the existing 1971 school building. The program scope for the Annex will include a Science and Pre-Engineering Lab, elementary gymnasium with gym office and storage, unisex toilet, building services, and 2-stop elevator for access between the Annex and existing 1971 school building. Site development scope for the Annex will include a playground, artificial turf field and landscaping.

The new Annex and site will be designed and constructed to achieve a minimum LEED for Schools 2009 Certification as defined by the USGBC.



Project Participants

Project Manager: Isaac Bishop
Architect of Record: FGM Architects
General Contractor: Powers and Sons (Scope A)/Old Veteran (Scope B)

PM Status Report Phase: Construction Phase Percent Complete Scope A: 15%
Scope B: 10%

Scope A: Construction activity ongoing. Building backifill completed. Masonry ongoing. underground plumbing and electrical have commenced. Precast and tuff field installation will begin next month.

Scope B: Construction activity commenced in June. Abatement, roofing and electrical demo activity underway. Drywall, roofing and electrical install will begin next month.

Project Milestone	Start Date	End Date	Status
Land Acquisition:			N/A
Demolition:			N/A
Public Right of Way Amendments:			N/A
Site Preparation:	12/08/14	04/14/15	Completed
Design:	11/10/14	02/09/15	completed
Bid and Award:	02/13/15	05/19/15	Completed (Scope B: 6/22/15)
Construction:	04/14/15	11/20/15	Elevator - 12/15. Scope B Interior Reno 8/15 (Proj.)
Facility Opening:	01/04/16		Projected



Edwards Elementary School Annex and Renovations

Last Updated: Jun 30, 2015
Address: Existing
4815 S Karlo

Location: 4815 S. Karlov Ave.
Ward & Alderman: 14 - Ed M. Burke
IL Rep & District: 01 - Daniel J. Burke
IL Senator & District: 01- Antonio Muñoz



Project Number: 05770

County Board District & Commissioner: Jeffrey R. Tobolski, 16th District

Community Area & Area Name: Archer Heights City: Archer Heights

Project Description

This project includes the development of an approximately 50,000 SF annex, site development and required parking. The annex will include building a 3-story wing to house a lunchroom/multipurpose room, kitchen, and 24 classrooms and renovating three spaces in the main building for educational use. Two modular units will be demolished or removed upon completion of the annex. The existing playground will be removed and a new one will be installed. Renovation in all areas affected/damaged by roof water infiltration, and damaged masonry water infiltration includes the first and second floor classrooms, gymnasium, auditorium and ancillary spaces. The required exterior repairs include a new roof system, masonry tuck-pointing and lintel repairs. There will be upgrades to the mechanical, electrical, and plumbing systems as it relates to the existing roof, and facade element failures.



Project Participants

Project Manager:
Andy Quathamer
Architect of Record:
General Contractor:
Berglund Construction (Construction Manager)

PM Status Report Phase: Design Phase Percent Complete 95%

Permit drawings are in review. AOR has responded to (2) rounds of comments. Permit issuances expected soon. AOR is drawing renovation scope documents. 60% Construction Documentation due on August 7. Construction Manager has completed bidding for the Annex. 85% of trade packages have been reviewed and approved. The remaining 15% are in the process of being approved. Undertaking and GMP projected for August Board approval.

Project Milestone	Start Date	End Date	Status
Land Acquisition:			Complete
Demolition:			Complete
Public Right of Way Amendments:			Complete
Site Preparation:			N/A
Design:	10/02/14	04/28/15	Underway
Bid and Award:			Q2 2015 Trade Packages by CM
Construction:	07/14/15	05/27/16	Projected. (Building Reno/Mod Removal: June/July 2016)
Facility Opening:	09/06/16	_	Fall 2016

Jamieson Elementary School Annex

Last Updated:Jun 30, 2015Address:ExistingLocation:5650 N. Mozart St.

Ward & Alderman: 40 - Patrick J. O'Connor IL Rep & District: 13 - Greg Harris 14. Senator & District: 07 - Heather Steans



Project Number: 05760

County Board District & Commissioner: Bridget Gainer, 10th District

Community Area & Area Name: West Ridge City: Chicago

Project Description

The project includes the construction of a three-story 38,000 SF annex comprised of 14 classrooms, a computer classroom, a science classroom, a music classroom, a kitchen/dining room, and select interior renovations at the existing school. Site improvements comprise of new play equipment, artificial turf field, and storm water management improvements. The existing modular will be removed upon completion of the annex.



Project Participants

Project Manager:

Andy Horn
Architect of Record:

General Contractor:

Architrave, Ltd
General Contractor:

Old Veteran Construction

PM Status Report Phase: Construction Phase Percent Complete 0%

Construction contract awarded at June 2015 Board Meeting. Notice of Award issued on June 10, 2015. Notice to Proceed issuance in process pending GC insurance requirements.

Project Milestone	Start Date	End Date	Status
Land Acquisition:			N/A
Demolition:			N/A
Public Right of Way Amendments:			N/A
Site Preparation:			N/A
Design:	10/02/14	03/31/15	Complete
Bid and Award:	04/22/15	06/10/15	Complete
Construction:	07/01/15	08/12/16	Projected
Facility Opening:	09/06/16		Fall 2016

Lincoln Elementary School Annex

Last Updated:Jun 30, 2015Address:ExistingLocation:615 W. Kemper Pl.

IL Senator & District:

Ward & Alderman: 43 - Michele Smith 11 - Ann M. Williams



06 - John J. Cullerton

Project Number: 05740

County Board District & Commissioner: Bridget Gainer, 10th District

Community Area & Area Name: Lincoln Park
City: Chicago

Project Description

Proposed 3 story Annex to include 19 new classrooms, a new Dining Center, hybrid cooking kitchen, roof top student area, selected renovations to the existing school, and associated site development work including a playground. Renovations scope is currently programmed to include a new elevator, ADA upgrades, and fire alarm system upgrades.



Project Participants

Project Manager:
Andy Horn
Architect of Record:
Muller + Muller
General Contractor:
Blinderman Meccor JV

PM Status Report Phase: Construction Phase Percent Complete 55%

MEPFP rough-in, drywall, painting activities are in progress on all floors of the annex. Exterior masonry is in progress on the north and south elevation. West elevation masonry is complete. Demolition and abatement are underway in the existing building in preparation for the elevator.

Project Milestone	Start Date	End Date	Status
Land Acquisition:			N/A
Demolition:			N/A
Public Right of Way Amendments:			N/A
Site Preparation:	07/01/14	11/07/14	Complete
Design:	02/26/14	06/26/14	Complete
Bid and Award:	07/29/14	09/09/14	Complete
Construction:	09/26/14	08/21/15	Underway (Elevator completion 12/15)
Facility Opening:	09/08/15		Fall 2015

Mt. Greenwood Elementary School Modular

Last Updated: Jun 30, 2015 Address: Existing

Location: 3349 W. 108th Street
Ward & Alderman: 19 - Matthew J. O'Shea
IL Rep & District: 35 - Frances Ann Hurley
IL Senator & District: 18 - Bill Cunningham



Project Number: 19110

County Board District & Commissioner: Joan Patricia Murphy, 6th District

Community Area & Area Name: Roseland City: Chicago

Project Description

The project will include the fabrication and installlation of a six-classroom modular, including associated site work, and power/communications connections to the adjacent existing building as needed. The project includes the relocation of a playground on the property, currently located where the modular will be installed. This project will also include the upgraded exterior building scope of work including but not limited to cement board and metal panel cladding, parapet, scuppers, elongated casement windows, and lit recessed building entries.



Project Participants

Project Manager: Architect of Record: General Contractor: Tyrone Beecher Wallin Gomez Architects O.C.A. Construction

PM Status Report Phase: Construction Phase Percent Complete 25%

This project is now in Construction. Bid opening occurred 4/29/15. The award was approved at the 5/12/15 PBC Board meeting. Notice of Award was issued on 5/18/15 and NTP was issued on 5/27/15. The Contractor started mobilization on the site on 6/1/15 with a Substantial Completion date of 8/24/15. Excavation and concrete foundation are complete and site utilities are in progress.

Project Milestone	Start Date	End Date	Status
Land Acquisition:			N/A
Demolition:			N/A
Public Right of Way Amendments:			N/A
Site Preparation:			N/A
Design:	04/01/15	04/23/15	Complete
Bid and Award:	03/23/15	05/18/15	Complete
Construction:	05/28/15	08/24/15	In Progress (Site, Landscape, and Playground 9/15)
Facility Opening:	09/08/15		Fall 2015

Oriole Park Elementary School Annex

Jun 30, 2015 Last Updated:

Address: New

Location: 5424 N. Oketo Ave. 41 - Anthony Napolitano Ward & Alderman: IL Rep & District: 20 - Michael P. McAuliffe **IL Senator & District:** 10 - John G. Mulroe

05720 **Project Number:**

County Board District & Commissioner: Bridget Gainer, 10th District

Community Area & Area Name: O'Hare Chicago

Project Description

Proposed 2-story Annex to include 17 classrooms, elevator, 2 Administrative Offices, a Library/Media Resource Center, a Dining Center, and a kitchen in accordance with CPS's new Hybrid Kitchen Model. Renovations include conversion of existing rooms. Renovation and demolition work includes conversion of existing rooms to Classrooms and removal of two existing modular classroom buildings.





Project Participants

Project Manager: Architect of Record: Wallin Gomez Architects General Contractor:

Phase Percent Complete 79% **PM Status Report Phase: Construction**

New Annex window installation complete. Elevator installation complete. Painting of interior 1st and 2nd floors walls ongoing. Drop ceiling and tiles installed. Mechanical electrical & plumbing equipment installed. Wiring terminations to all equipment installed. Classroom Modular mobiles removed off site.

Project Schedule

Project Milestone	Start Date	End Date	Status
Land Acquisition:			N/A
Demolition:			N/A
Public Right of Way Amendments:			N/A
Site Preparation:			N/A
Design:	12/20/13	04/14/14	Complete
Bid and Award:	05/06/14	06/11/14	Complete
Construction:	07/02/14	08/18/15	Underway (Annex: 7/15; Exst. Bldg & Site: 8/15)
Facility Opening:	09/08/15		Fall 2015

Mark McCollom

Southeast Area Elementary School

Last Updated: Jun 30, 2015

Address: New

Location: 3960 E. 105th St.

Ward & Alderman: 10 - Susan Sadlowski Garza
IL Rep & District: 25 - Barbara Flynn Currie
IL Senator & District: 13 - Kwame Raoul



Project Number: 05311

County Board District & Commissioner: Stanley Moore, 4th District

Community Area & Area Name: East Side City: Chicago

Project Description

The project includes construction of a new 111,000 GSF, 1,200 student, 3-story elementary school. The school will include 44 academic classrooms, 2 computer labs, 3 science classrooms, 3 art/science classrooms, 2 music rooms, kitchen and dining facilities, gymnasium, library, and administrative suite. Building construction will be concrete and steel frame over spread concrete footings and an exterior envelope consisting of cold formed steel studs and masonry veneer. Site improvements comprising of a new parking lot for 51 cars, storm water management improvements, new sidewalks at south and northeast of parking lot and main property, new vehicular drive at west edge of property, and a refuse / delivery area at southeast of project site.



Project Participants

Project Manager: Ariel Vaca
Architect of Record: SMNG-A
General Contractor: Sollitt/Oakley JV

PM Status Report Phase: Construction Phase Percent Complete 16%

Building permit was issued on May 5th, 2015. Earthwork activities were completed on May 14th, 2015. Foundation work started on May 18th, 2015 and is currently in progress. Masonry shear wall work started on June 10th, 2015 and is currently in progress. Structural steel erection is scheduled to start on July 15th, 2015.

Project Milestone	Start Date	End Date	Status
Land Acquisition:	01/28/09	01/14/13	Complete
Demolition:			N/A
Public Right of Way Amendments:			N/A
Site Preparation:	12/04/14	04/03/15	Complete
Design:	06/10/14	12/31/14	Complete
Bid and Award:	02/03/15	03/10/15	Complete
Construction:	04/02/15	06/03/16	Projected (Parking Lot & PROW: 08/16)
Facility Opening:	09/06/16		Fall 2016

Southwest Area School

Last Updated: Jun 30, 2015

Address: New

Location: 6018 S. Karlov Ave.
Ward & Alderman: 23 - Michael R. Zalewski
IL Rep & District: 22 - Michael J. Madigan

IL Rep & District: 22 - Michael J. Madigan
IL Senator & District: 11 - Martin A. Sandoval





County Board District & Commissioner: John P. Daley, 11th District

Community Area & Area Name: Clearing Chicago

Project Description

The Project consists of construction of a new 135,000 GSF, 1500 student, 3-story middle school located at South 60th Street and Karlov Avenue. The school will include 48 classrooms, 3 special needs classrooms 3 breakout spaces, 4 science classrooms, 4 computer classrooms, 2 art classrooms, 1 music classroom, a dining center, a hybrid kitchen, gymnasium, library, and administrative suite. Building construction will be concrete and steel frame atop spread concrete footings and an exterior envelope consisting of cold formed steel studs and masonry veneer. Site improvements comprising of a new parking lot, storm water management improvements, new sidewalks, new vehicular drive, artificial athletic turf fields and a refuse / delivery.

The new building and site will be designed and constructed to achieve a minimum LEED for Schools 2009 Certified rating as defined by the U.S. Green Building Council.



Project Participants

Project Manager: Architect of Record: General Contractor: James Holland STR Partners, LLC K.R. Miller Contractors

PM Status Report Phase: Construction Phase Percent Complete 5

Contractor is fully mobilized. General site control work is complete. Earthwork is ongoing - to include Athletic Field and Building excavation. Sewer and storm line excavation and structure installation is ongoing.

Project Milestone	Start Date	End Date	Status
Land Acquisition:			N/A
Demolition:			N/A
Public Right of Way Amendments:			N/A
Site Preparation:			N/A
Design:	07/17/14	02/05/15	Complete
Bid and Award:	03/03/15	04/14/15	Complete
Construction:	05/12/15	12/16/16	Underway (Fields: 10/15; Bldg, Site & PROW: 12/16)
Facility Opening:	09/05/17		TBD

Tonti Elementary School Modular

Last Updated:Jun 30, 2015Address:ExistingLocation:3352 W 59th St

Ward & Alderman: 23 - Michael R. Zalewski

IL Rep & District: 22 - Michael J. Madigan IL Senator & District: 11 - Martin A. Sandoval



Project Number: 19120

County Board District & Commissioner: Jesus G. Garcia, 7th District

Community Area & Area Name: Gage Park
City: Gage Park

Project Description

The project will include the fabrication and installation of a four-classroom modular, including associated site work, and power / communications connections to the adjacent existing building as needed.



Project Participants

Project Manager: Architect of Record: General Contractor: Tyrone Beecher Wallin Gomez Architects O.C.A. Construction

PM Status Report Phase: Construction Phase Percent Complete 15%

This project is now in Construction. Bid opening occurred 6/8/15. Notice of Award was issued on 6/10/15 and NTP was issued on 6/18/15. The Contractor started mobilization on the site on 6/22/15 with a Substantial Completion date of 8/31/15. Excavation and concrete foundation are in progress.

Project Milestone	Start Date	End Date	Status
Land Acquisition:			N/A
Demolition:			N/A
Public Right of Way Amendments:			N/A
Site Preparation:			N/A
Design:	05/11/15	06/09/15	Complete
Bid and Award:	05/29/15	06/10/15	Complete
Construction:	06/18/15	08/31/15	In Progress. Site, PROW + Landscape - 9/7/15
Facility Opening:	09/08/15		Fall 2015

Turf Field by NTA

Last Updated: Jun 30, 2015

Address: New

Location: 2301 S. Dearborn Street
Ward & Alderman: 03 - Pat Dowell
IL Rep & District: 06 - Ester Golar

IL Senator & District: 00 - Ester Golar

US - Ester Golar

US - Mattie Hunter



Project Number: 05268

County Board District & Commissioner: Robert Steele, 2nd District

Community Area & Area Name: Near South Side City: Near South Side Chicago

Project Description

Turf Field by National Teacher's Academy (NTA) is located at the southwest corner of 23rd Street and Dearborn Street, is a 100,000 FT, artificial turf field surrounded by a four lane polyurethane running track on a 3.5 acre vacant parcel. The new artificial turf practice field will accommodate high school-standard football and soccer practice fields and the running track will be a 400M non-standard track.



Project Participants

Project Manager: Architect of Record: General Contractor: Jennifer Valentin Hitchcock Design Group Kee Construction

PM Status Report Phase: Construction Phase Percent Complete 99%

Substantial Completion Walk Through took place in June 30, 2015. General Contractor to address punch-list items.

Project Milestone	Start Date	End Date	Status
Land Acquisition:	11/19/13	09/30/15	Underway
Demolition:			N/A
Public Right of Way Amendments:			N/A
Site Preparation:			N/A
Design:	09/09/13	03/31/14	Complete
Bid and Award:	04/08/14	05/15/14	Complete
Construction:	05/30/14	06/30/15	Complete
Facility Opening:	06/30/15		June 2015 (Projected)

Walter Payton College Preparatory High School Annex

Last Updated: Jun 30, 2015

Address: New

Location:1034 N. Wells St.Ward & Alderman:27 - Walter Burnett, Jr.IL Rep & District:09 - Arthur L. TurnerIL Senator & District:05 - Patricia Van Pelt

Project Number: 05730

County Board District & Commissioner: Jerry Butler, 3rd District Community Area & Area Name: Near North Side City: Chicago

Project Description

Proposed Annex to include 14 classrooms, Administrative Office, elevator, Gymnasium and shower/ locker facilities, Physical Ed. and Fitness rooms, and Cafe. Renovation work includes conversion of existing rooms to Offices, Science lab, and Classroom.





Project Participants

Project Manager: Architect of Record: General Contractor: Mark Lindstrom Koo & Associates Paschen/Milhouse JV

PM Status Report Phase: Construction Phase Percent Complete 15%

Steel detailing continues in preparation of masonry start. Concrete slabs are in progress and will continue until complete. Interior summer work continues with installation of conduits and piping above existing ceilings.

Project Milestone	Start Date	End Date	Status
Land Acquisition:			N/A
Demolition:			N/A
Public Right of Way Amendments:			N/A
Site Preparation:	12/08/14	03/13/15	Complete
Design:	03/10/14	08/11/14	Complete
Bid and Award:	08/28/14	10/02/14	Complete
Construction:	11/04/14	02/14/16	Underway (Revised S/C for Annex pending review)
Facility Opening:	09/06/16		TBD

Wildwood World Magnet School Annex

Jun 30, 2015 Last Updated: Address: Existing

6950 N. Hiawatha Ave. Location: 41 - Anthony Napolitano Ward & Alderman: IL Rep & District: 15 - John D'Amico **IL Senator & District:** 08 - Ira I. Silverstein



05710 **Project Number:**

County Board District & Commissioner: Peter N. Silvestri, 9th District

Community Area & Area Name: Forest Glen Chicago

Project Description

Proposed 3-story Annex to include 12 classrooms, a Library/Media Resource Center, and Administration Office, a Dining Center, and a kitchen in accordance with CPS's new Hybrid Kitchen Model. Renovation and demolition work includes conversion of existing rooms to Classrooms and removal of an existing modular classroom building.



Project Participants

Project Manager: Architect of Record: General Contractor: Paschen/Milhouse JV

Phase Percent Complete 70% **PM Status Report** Phase: Construction

Exterior masonry work complete. Window installation complete on the north and east elevations and progressing to the south and west. Third floor classrooms painted and have ceiling grids, diffuser, power devices and lighting installed. Second floor classrooms: 50% painted, ceiling grid installation is started. Power devices installed. First floor drywall installation 80% complete. Major mechanical equipment installed, boilers, fire pump AHU's on roof. Ceramic tile work, floor and wall, started in all restrooms on the 2nd and 3rd floors. Work associated with milestone #2 in progress in the existing school. Environmental work complete and

Project Schedule

Project Milestone	Start Date	End Date	Status
Land Acquisition:			N/A
Demolition:			N/A
Public Right of Way Amendments:			N/A
Site Preparation:			N/A
Design:	02/14/14	05/20/14	Complete
Bid and Award:	06/03/14	07/08/14	Complete
Construction:	07/21/14	08/04/15	Underway (Annex & Site: 8/15)
Facility Opening:	09/08/15		Fall 2015





Berta Loro

Ilekis Associates

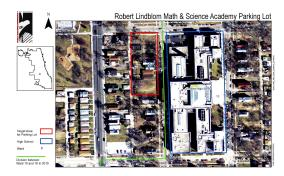
Lindblom Math and Science Academy Parking Lot

Last Updated: Jun 30, 2015

Address: New

Location: 6100 Block S. Winchester Ave.

Ward & Alderman: 16 - Toni Foulkes
IL Rep & District: 06 - Ester Golar
IL Senator & District: 03 - Mattie Hunter



Project Number: 04415

County Board District & Commissioner: John P. Daley, 11th District

Community Area & Area Name: West Englewood City: West Englewood

Project Description

This project consists of a new parking lot to be developed on the north half of the 6100 block of S. Winchester Avenue at the request of the City of Chicago Department of Planning and Development (DPD). The new parking lot of approximately 100 spaces will serve to provide additional staff parking for the existing Robert Lindblom Math and Science Academy, which is located at 6130 S. Wolcott Avenue. Once the construction of the Parking Lot is complete, Chicago Public Schools will take ownership and maintain the property.



Project Participants

Project Manager: Brian Pirok
Architect of Record: Infrastructure Engineering
General Contractor: TBD

PM Status Report Phase: Design Phase Percent Complete 50%

All private property acquisitions are complete. Demolition activities continuing through July, include existing utility disconnection and existing structure demo and site prep work completion. Design milestone 90% achieved in June. Pursuing final construction cost and permit acquisition. Construction activities to begin late July/early August.

Project Milestone	Start Date	End Date	Status
Land Acquisition:	09/11/13	06/30/15	Underway
Demolition:	05/11/15	07/31/15	Underway
Public Right of Way Amendments:			N/A
Site Preparation:			N/A
Design:	03/02/15	07/28/15	Underway
Bid and Award:			N/A
Construction:	08/03/15	11/06/15	Projected
Facility Opening:			Fall 2015 (Projected)





OEMC CIP UT54: Security Camera Life Cycle Replacements

Last Updated: Jun 30, 2015
Address: Existing
Multiple Legal

Location:Multiple LocationsWard & Alderman:0 - Multiple LocationsIL Rep & District:0 - Multiple LocationsIL Senator & District:0 - Multiple Locations





Project Description

Community Area & Area Name:

Evaluate existing end of life camera equipment, network capacity and data backhaul requirements; and procure and install replacement security cameras and infrastructures.

Multiple Locations

Chicago





Project Participants

Project Manager: John Pietrzyk
Architect of Record: Motorola Solutions
General Contractor: Motorola Solutions

PM Status Report Phase: Construction Phase Percent Complete 85%

Wireless aggregation points and associated camera locations have been fully designed. 7 aggregation points service 137 camera locations throughout the City. All FCC licensing and FAA approval of wireless microwave data transmission in all locations is complete. Required servers for video archiving have been installed and are running. Remedial investigation and design of the aggregation point at the Northwest incinerator stacks and remediation of the stack have been completed. All radios have been installed on the stacks and camera installations associated with those radios have started. 98 cameras are installed and are providing video.

Project Milestone	Start Date	End Date	Status
Land Acquisition:			N/A
Demolition:			N/A
Public Right of Way Amendments:			N/A
Site Preparation:			N/A
Design:			Feb 2014 - Jun 2015
Bid and Award:			N/A
Construction:			Aug 2014 - Jun 2015
Facility Opening:			N/A

OEMC CIP UT59: OVS Camera Coverage Enhancements

Last Updated: Jun 30, 2015
Address: Existing
Location: Multiple Loca

Location: Multiple Locations
Ward & Alderman: 0 - Multiple Locations
IL Rep & District: 0 - Multiple Locations
IL Senator & District: 0 - Multiple Locations

Project Number: 04990

County Board District & Commissioner: Multiple Locations
Community Area & Area Name: Multiple Locations
Chicago

City: Chicago



Project Description

Project scope of work: Evaluate existing camera locations, network capacity and data back-haul capabilities, and procure & install additional security cameras along specified areas and routes that attract very large audiences, including parades, festivals and the Chicago Marathon.

Project Participants

Project Manager:
Architect of Record:
General Contractor:

Brian Pirok
Motorola Solutions
Motorola Solutions

PM Status Report Phase: Construction Phase Percent Complete 80%

Construction for additional coverage at Foster Ave beach house, Montrose Harbor area, Maggie Daley Park and the New River Walk was started in late June. Projected completion phased through early August, 2015.

Project Milestone	Start Date	End Date	Status
Land Acquisition:			N/A
Demolition:			N/A
Public Right of Way Amendments:			N/A
Site Preparation:			N/A
Design:			Mar 2014 - Feb 2015
Bid and Award:			N/A
Construction:			Sep 2014 - August 2015
Facility Opening:			

OEMC CIP UT63: DOF LPR Vehicle Camera Replacement Enhancements

Last Updated: Jun 30, 2015
Address: Existing
Location: Multiple Locations

Ward & Alderman:

IL Rep & District:

IL Senator & District:

O - Multiple Locations

O - Multiple Locations

O - Multiple Locations

O - Multiple Locations

Project Number: 04095

County Board District & Commissioner: Multiple Locations
Community Area & Area Name: Multiple Locations

City: Chicago

Project Description

This project will provide assessment, inventory and installation services to upgrade existing endof-life cycle License Plate Recognition (LPR) camera equipment for 26 Department of Finance field vehicles, including related back haul and archiving devises & equipment.

Project Participants

Project Manager:
Architect of Record:
General Contractor:

Brian Pirok
Motorola Solutions
Motorola Solutions

PM Status Report Phase: Construction Phase Percent Complete 40%

In-vehicle mock-up and system testing complete. Software development reached major milestone, project has entered final development phase. Wireless communications link fully complete. New vehicles have been received. First in-vehicle installation to begin for client approval.

Project Milestone	Start Date	End Date	Status
Land Acquisition:			N/A
Demolition:			N/A
Public Right of Way Amendments:			N/A
Site Preparation:			N/A
Design:			N/A
Bid and Award:			N/A
Construction:			Underway
Facility Opening:			N/A





OEMC CIP UT65: Bus Rapid Transit Surveillance

Last Updated: Jun 30, 2015
Address: Existing
Location: Multiple Location

Location: Multiple Locations
Ward & Alderman: 0 - Multiple Locations
IL Rep & District: 0 - Multiple Locations
IL Senator & District: 0 - Multiple Locations

Project Number: 04165

County Board District & Commissioner: Multiple Locations
Community Area & Area Name: Multiple Locations

: Chicago



Provide planning, design, procurement, and installation of new surveillance equipment for the Central Loop Bus Rapid Transit.





Project Participants

Project Manager: John Pietrzyk
Architect of Record: Motorola Solutions
General Contractor: Motorola Solutions

PM Status Report Phase: Planning Phase Percent Complete 10%

We are working with the project architect to provide design assist services to locate cameras and backhaul.

Project Milestone	Start Date	End Date	Status
Land Acquisition:			N/A
Demolition:			N/A
Public Right of Way Amendments:			N/A
Site Preparation:			N/A
Design:			N/A
Bid and Award:			N/A
Construction:			N/A
Facility Opening:			

OEMC CIP UT84: Camera End of Life Replacement Phase IV

Last Updated: Jun 30, 2015
Address: Existing
Location: Multiple

Ward & Alderman: 0 - Multiple Locations IL Rep & District: 0 - Multiple Locations IL Senator & District: 0 - Multiple Locations



Project Number: 04305

County Board District & Commissioner: Multiple Locations
Community Area & Area Name: Multiple Locations
City

y: Chicago

Project Description

Phase IV of the Camera End of Life Replacement Project. Scope of work to include providing planning and design services to evaluate existing end of life camera equipment, network capacity and backhaul requirements as well as procurement and installation of replacement surveillance cameras and infrastructure.



Project Participants

Project Manager: Architect of Record: General Contractor: John Pietrzyk Motorola Solutions Motorola Solutions

PM Status Report Phase: Planning Phase Percent Complete 7'

Undertaking has been fully executed and the project is in the planning phase. 88 locations have been identified for camera system upgrades. We are procuring the necessary equipment, which will start arriving in August. Towers for video backhaul have been identified and the design process is beginning on the network.

Project Milestone	Start Date	End Date	Status
Land Acquisition:			N/A
Demolition:			N/A
Public Right of Way Amendments:			N/A
Site Preparation:			N/A
Design:			N/A
Bid and Award:			N/A
Construction:			May 2015 - May 2016 (Projected)
Facility Opening:			N/A

OEMC CIP UT85: OVS Lakeshore Fiber Routes

Jun 30, 2015 Last Updated: Address: Existing

Location: Mul

0 - Multiple Locations Ward & Alderman: IL Rep & District: 0 - Multiple Locations 0 - Multiple Locations IL Senator & District:

04315 **Project Number:**

County Board District & Commissioner: Multiple Locations Community Area & Area Name: Multiple Locations City:

Chicago

Project Description

We will be extending the existing OEMC fiber optic backbone north from Fullerton. As the fiber is installed, we will be adding new cameras to the network along the lake front.

Project Participants

Project Manager: Architect of Record: General Contractor:

Phase Percent Complete 5% **PM Status Report** Phase: Planning

We are currently working on designing the fiber path under a separate undertaking. Once the design is complete and approved, we will begin the procurement prcess to install cable and new cameras.

Project Schedule

Project Milestone	Start Date	End Date	Status
Land Acquisition:			N/A
Demolition:			N/A
Public Right of Way Amendments:			N/A
Site Preparation:			N/A
Design:			N/A
Bid and Award:			N/A
Construction:			N/A
Facility Opening:			N/A

John Pietrzyk

Motorola Solutions

Motorola Solutions

Retrofit One

Last Updated: Jun 30, 2015
Address: Existing
Location: Multiple Loca

Location:Multiple LocationsWard & Alderman:0 - Multiple LocationsIL Rep & District:0 - Multiple LocationsIL Senator & District:0 - Multiple Locations



Project Number: 04292

County Board District & Commissioner: Multiple Locations
Community Area & Area Name: Multiple Locations

City: Chicago

Project Description

Retrofit One is a comprehensive effort to increase energy efficiency in public buildings. Administered by the PBC on behalf of Chicago's Department of Fleet and Facility Management (2FM) and the Chicago Infrastructure Trust (CIT), this initiative is the inaugural implementation of a CIT project. Retrofit One utilizes the specialized expertise of Energy Service Companies (ESCOs) to identify, design, install, and guarantee energy-related capital improvements to 60 City owned public buildings that provide important public services to Chicago residents; including City Hall, the Cultural Center, Harold Washington Library, and numerous police stations, community centers, and libraries. Retrofit One is a self-funding program that pays for the costs of the improvements from the guaranteed energy savings that are monitored and verified over the next 14 years.



Project Participants

Project Manager: George Marquisos
Architect of Record: N/A
General Contractor: Ameresco, Noresco & Schneider Electric

PM Status Report Phase: Construction Phase Percent Complete 99%

Project Notice to Proceed for Design & Construction issued on 4/14/14. Construction activities commenced on 8/5/14. All 114 energy conservation measure projects across 60 buildings have been installed; 113 are substantially complete. Guaranteed energy savings began accruing to the City on April 15, 2015. With the exception of one project, total Program Substantial Completion was achieved by June 18, 2015. Training, punchlist completion, and close-out document review is in progress along with Performance Period setup/coordination. Final Project Acceptance is expected by the end of August 2015.

Project Milestone	Start Date	End Date	Status
Land Acquisition:			N/A
Demolition:			N/A
Public Right of Way Amendments:			N/A
Site Preparation:			N/A
Design:			N/A
Bid and Award:			N/A
Construction:			Apr 2014 - Apr 2015
Facility Opening:			Total Program Substantial Completion - June 2015



Stockyards Bank Stabilization Project

Last Updated: Jun 30, 2015
Address: Existing

Location: 4146 S Halsted St.
Ward & Alderman: 11 - Patrick Thompson
IL Rep & District: 06 - Ester Golar

03 - Mattie Hunter

IL Senator & District:

Project Number: 04425

County Board District & Commissioner: John P. Daley, 11th District

Community Area & Area Name: New City
City: Chicago

Project Description

The Chicago Department of Planning and Development requested PBC to perform building stabilization and weatherization activities on the Stockyards National Bank Building, which is a historic building DPD is identifying prospective users to occupy and re-use the property. The project will consist of stabilizing existing sections of deteriorated masonry and terra cotta, repairing previous measures to manage rain water, and reducing water infiltration into the building.



Project Participants

Project Manager:
Architect of Record:
General Contractor:
Brian Pirok
N/A
Leopardo

PM Status Report Phase: Construction Phase Percent Complete 98%

Substantial completion of Phase 1 was met in December 2014. PBC will continue to address owner-directed issues in Spring 2015 with any available uncommitted project funding. Phase II follow-up work to include investigation of downspouts, drain and sewer inlets below grade and miscellaneous terra cotta repairs since pedestrian canopy was removed. Work was completed early June. Investigations complete. Continued investigation and scope development aimed at clearing downspouts and repairing drain lines.

Project Milestone	Start Date	End Date	Status
Land Acquisition:			N/A
Demolition:			N/A
Public Right of Way Amendments:			N/A
Site Preparation:			N/A
Design:			N/A
Bid and Award:			N/A
Construction:			Phase I Complete. Phase II June 2015 (Proj.)
Facility Opening:			

Chinatown Branch Library

Last Updated: Jun 30, 2015

Address: New

Location: 2100 S. Wentworth Ave. Ward & Alderman: 25 - Daniel S. Solis IL Rep & District: 02 - Edward J. Acevedo

IL Rep & District: 02 - Edward J. Ace UL Senator & District: 01- Antonio Muñoz



Project Number: 08150

County Board District & Commissioner: Robert Steele, 2nd District

Community Area & Area Name: Armour Square City: Armour Square

Project Description

The new Chinatown Branch Library will be located on property at the southwest corner of the Wentworth and Archer intersection. The site, once acquired, will enable CPL and PBC to replace the existing Branch library with a new facility that will serve as a gateway to Chinatown. The new Branch will be approximately 16-18,000 square feet and will include community Branch program elements such as designated spaces for adults, children and teens, community rooms, meeting spaces, enhanced collection spaces, free Wi-Fi and expanded technology. It will also include energy efficient building systems that contribute to a building which will be pursuing LEED Certification.



Project Participants

Project Manager: Ryan Forristall
Architect of Record: Wight / SOM (Design Builder)
General Contractor: Wight / SOM (Design Builder)

PM Status Report Phase: Construction Phase Percent Complete 95%

Building exterior is nearly complete and landscaping has started. Interior finishes are complete, book shelving is installed and final inspections are in progress.

Project Milestone	Start Date	End Date	Status
Land Acquisition:	12/11/12	05/12/14	Complete
Demolition:			N/A
Public Right of Way Amendments:			N/A
Site Preparation:			N/A
Design:	08/21/13	09/12/14	Complete (Design/Build)
Bid and Award:	02/11/13	08/21/13	Complete
Construction:	01/29/14	07/31/15	Underway
Facility Opening:	08/29/15		Summer 2015 (Pending client move-in)

Woodson Regional Library Interior Renovations - Ceiling & Light Fixtures

Last Updated: Jun 30, 2015 **Address:** Existing

Location: 9525 S. Halsted St.
Ward & Alderman: 21 - Howard B. Brookins Jr.
IL Rep & District: 27 - Monique Davis
IL Senator & District: 14 - Emil Jones, III



Washington Heights



Project Description

Community Area & Area Name:

This project involves the renovation of the interior ceilings and light fixtures to complete work in conjunction with Retrofit One and YOUmedia projects. We will be installing approximately 549 light fixtures and 764 bulbs.

Chicago



Project Participants

Project Manager: Tyrone Beecher
Architect of Record: N/A
General Contractor: Leopardo Construction

PM Status Report Phase: Construction Phase Percent Complete 99%

The undertaking was signed and executed on 11-10-14 with PBC Board Approval on 11-12-14. The NTP was issued in 11-26-14 and work began in December. Ceiling and lighting in You Media space has been completed. Phase 2 and 3 work in lobby has been completed. Phase 4 in children's area has been completed. Phase 5A second floor computer area has been completed. Phase 5B, 6, & 7 second floor stacks area has been completed. Substantial completion was achieved on May 12th. Punch list items are complete and awaiting final documents from the general contractor.

Project Milestone	Start Date	End Date	Status
Land Acquisition:			N/A
Demolition:			N/A
Public Right of Way Amendments:			N/A
Site Preparation:			N/A
Design:			N/A
Bid and Award:			N/A
Construction:	11/26/14	05/12/15	Complete
Facility Opening:			N/A

MWRD Energy Efficiency Program

Last Updated: Jun 30, 2015
Address: Existing
Multiple Leas

Location: Multiple Locations
Ward & Alderman: 0 - Multiple Locations
IL Rep & District: 0 - Multiple Locations
IL Senator & District: 0 - Multiple Locations





Project Number: 14030

County Board District & Commissioner: Multiple Locations
Community Area & Area Name: Multiple Locations
Observed
Chicago

City: Chicago

Project Description

Comprehensive energy efficiency initiative focused on increasing the energy performance of MWRD treatment facility buildings. The Metropolitan Water Reclamation District (MWRD)/PBC Energy Efficiency Program will utilize specialized Energy Service Companies (ESCOs), to identify, design, and implement economically feasible energy-related capital improvements. The Program is intended to be self-funding; Investment Grade Energy Audits and Guaranteed Energy Performance Contracting will be used insure all energy savings projects are monitored, verified, and guaranteed to generate sufficient savings to repay costs within the payback period. The PBC, acting as Program Manager will oversee a two part planning process. The initial phase confirmed Program feasibility, with high level energy audits of a representative sample of MWRD buildings. The second phase involved in-depth Investment Grade Audits which fully defined energy savings opportunities at every suitable MWRD facility. The final audit report will ultimately serve as the base document for guaranteed energy performance contracts. The Program is expected to take 11 months to plan and 16 months to fully implement.

Project Participants

Project Manager: Architect of Record: General Contractor: George Marquisos

99%

PM Status Report Phase: Planning Phase Percent Complete

MWRD Board approved funding for 2nd phase of Formulation Services on March 6, 2014. PBC oversight of Investment Grade Energy Audits of 6 MWRD water treatment campuses kicked off on 8/28/14; 40% audit results were presented on December 11, 2014. Investment Grade Audit Executive Summary presented to senior managers at the end of April 2015. Full Final Investment Grade Audit Report was delivered on May 22. PBC Undertaking proposal for implementation services scheduled to be submitted for MWRD Board approval on August 6 2015, followed by PBC Board Approval in August.

Project Milestone	Start Date	End Date	Status
Land Acquisition:			TBD
Demolition:			TBD
Public Right of Way Amendments:			TBD
Site Preparation:			TBD
Design:			TBD
Bid and Award:			TBD
Construction:			TBD
Facility Opening:			TBD

Clarendon Hills Prospect Avenue Transit Access Improvement Project

Jun 30, 2015 Last Updated: Address: Existing

1 S. Prospect Ave. Location:

Ward & Alderman: N/A

IL Rep & District: 47 - Patricia R. Bellock

CLARENDON HILLS

IL Senator & District: 24 - Kirk W. Dillard

20010 **Project Number:**

County Board District & Commissioner: N/A Community Area & Area Name: N/A

Clarendon Hills

Project Description

The PBC is evaluating pedestrian and vehicular traffic in Clarendon Hills to make recommendations for optimizing the pedestrian experience downtown and to facilitate circulation and safety for pedestrians and vehicular traffic serving the Metra station and the overall downtown for the purposes of securing a grant for the funding of transit access improvements.





Project Participants

Project Manager: John Pietrzyk Architect of Record: **TBD** General Contractor: TBD

PM Status Report Phase: Planning **Phase Percent Complete** 90%

The PBC submitted the application for CMAQ funding on March 3rd 2015 and CMAP is reviewing applications. Application review process will occur through the middle of October 2015. Draft Phase I engineering and PDR for IDOT/ICC/Railroad submitted/review submitted June 1st 2015 and was reviewed with ICC/BNSF in June with their comments. Final environmental assessment of the area has been completed and the final environmental studies report (ESR) has been submitted to IDOT for their final review and in conjunction with the PDR/Phase I. IDOT is currently reviewing the PDR; any comments will be coordinated with ICC/BNSF

Project Milestone	Start Date	End Date	Status
Land Acquisition:			N/A
Demolition:			N/A
Public Right of Way Amendments:			N/A
Site Preparation:			N/A
Design:			N/A
Bid and Award:			N/A
Construction:			N/A
Facility Opening:			





2015 Q2 PUBLIC BUILDING COMMISSION QUARTERLY STAFF REPORT

5. Environmental Sustainability Report





Environmental Sustainability Report - Q2 2015 Status Report



Public Building Commission of Chicago • 50 West Washington, Room 200 • Chicago, Illinois 60602 • Tel: 312-744-3090 • Fax: 312-744-8005

Sustainability Program

In line with its mission and vision, the Public Building Commission of Chicago (PBC) has developed 69 LEED certified facilities, with an additional 19 LEED registered projects in development, and is managing programs to install Energy Conservation Measures across a broad range of City of Chicago and Metropolitan Water Reclamation District (MWRD) facilities. Additionally, the City of Chicago and Sister Agencies, including the PBC, together have achieved LEED Certification on 89 municipally owned facilities. The June 2011 commitment to double the number of LEED certified facilities was achieved in the first quarter of 2014, well ahead of schedule.

Additionally, the PBC remains committed to renewable energy strategies. To date, PBC has installed geothermal systems at 16 buildings, installed 75 solar thermal panels at 6 buildings, and building integrated photovoltaics or panels at 2 buildings with another 5 buildings made PV-ready.

LEED

Below please find the statistics of LEED certification for PBC projects by Green Building Certification Institute (GBCI), as well as our "Harvest" metrics. The "Harvest" metrics illustrate the cumulative benefits of sustainable development and underscore our commitment to being responsible stewards of the public fund and responsible stewards of our resources.

69 LEED certified projects

Target Level (By Client)	Total	Certified	Silver	Gold	Platinum	Current Registered	Certified to date	Total Registered + Certified
CPS	42	14	7	20	1	12	30	42
Fire	6	0	3	2	1	0	6	6
Police	5	0	1	4	0	1	4	5
Libraries	17	8	2	7	0	2	15	17
Parks	9	1	2	5	1	1	8	9
Other**	9	2	4	1	2	3	6	9
Total	88	25	21	37	5	19	69	88

Occupied – Q2 2015 LEED Certification Achieved

The PBC achieved LEED certification on one project during the second quarter of 2015:

o Hale Elementary School Addition (LEED Gold)

Occupied - Q3 2015 Certification

Of the 19 projects registered and in development, three are expected to complete certification in Q3 or early Q4 2015:

- Coonley Elementary School Addition (targeting Certified)
- Chicago Childrens Advocacy Center (targeting Gold)
- o Edison Elementary School Addition (targeting Silver)
- The R. J. Daley Center, owned and operated by the PBC on behalf of the City of Chicago and Cook County, is Chicago's largest municipally owned LEED EB O+M certified building, at 1,593,714 gross square feet. The Daley Center achieved LEED EB O+M Silver certification in May 2012 based on building performance over a year-long performance period. The PBC sought LEED EB O+M certification to align with overall sustainability goals, and demonstrate that LEED EB O+M can be achieved in municipally owned, large assembly use buildings. LEED EB O+M brings together and codifies all of the sustainability efforts that PBC has undertaken over the past 15 years for the Daley Center. Energy and water saving initiatives originally implemented as part of Energy Star and Guaranteed Performance Contract efforts support the LEED EB O+M effort. LEED EB O+M also provides a framework for sustainable building operation and maintenance strategies and policies that have been implemented at the Daley Center.

Date Printed 7/24/2015 10:45 AM S:\Quarterly Report\2015\2015_Q2\AO Draft\05b ME_PBC_DB_2015Q2_LEEDstatsGNMedits_20150713.doc

Harvest Metrics to date (includes LEED Certified projects and occupied projects, and Daley Center Energy Star efforts):

Stormwater Diverted from Sewers - Total	714,899	gallons / year
Potable Water Saved	23,693,539	gallons / year
Landscape 6,552,835		gallons / year
Buildings 17,140,704		gallons / year
Daley Center Water Savings	17,381,592	gallons / year
Energy Savings	\$1,490,395	dollars / year
Daley Center Energy Savings	\$1,124,797	dollars / year
Green Roof Area	651,460	SF to date
Total Roof Area 15.0 acres 1,918,186 SF 34% overall		
Shade Trees on New Construction Sites	2,569	trees to date
Recycled Materials	\$67,191,569	to date
Regional Materials (Extracted, Processed, Manufactured within 500 miles)	\$116,525,818	to date
Waste Diverted from Landfill 94.9%	195,804	Tons to date
Electric Vehicle Charging Stations	41	
Geothermal Systems 443 wells	16	buildings
Photovoltaic / PV-Ready Installations	2/5	buildings
Solar Thermal Installations 59 panels	6	buildings
KWh offset in form of Green Power Recs	5,774,535	kWh

Other Projects**

The following projects are included in the Other category, above:

LEED Certified

R. J. Daley Center Silver (LEED EB O+M)

South Water Purification Plant
Norwood Park Senior Center
Western Avenue Vehicle Maintenance Facility
4th Ward Yard
Chicago Center for Green Technology
Silver
Platinum

LEED Registered

Ford Calumet Environmental Center target Platinum Warren Park Senior Center target Certified

Multi-Agency Energy Performance Contract Program

PBC is managing a multi-agency energy performance contract program, utilizing Energy Service Companies (ESCOs) to reduce energy use and carbon footprint across the City of Chicago and Cook County. The program is designed to leverage long term utility savings to pay for energy-related capital improvements. ESCOs are deployed to identify, design, implement and guarantee the performance of Energy Conservation Measures (ECMs) - that achieve significant long term savings that can be measured and verified. ECM projects can be financed with no capital outlay. Rebates and other incentives may also be accessed to supplement project funding. The program is currently underway in two forums: Retrofit Chicago and MWRD/PBC Energy Efficiency Program.

Retrofit Chicago

Out of an initial list of 238 City of Chicago facilities, an initial feasibility analysis on 148 buildings was completed in November 2012. Investment Grade Energy Audits were performed on 112 of these facilities, and 60 buildings were ultimately identified as suitable candidates for inclusion in Retrofit One, the first phase of Retrofit Chicago. Retrofit One, a \$12.8M project, approved by City Council on January 15, 2014, is guaranteed to save at least \$1.4 million in annual utility energy costs, with additional operations and maintenance benefits also expected. Project implementation, undertaken by three ESCOs, commenced April 2014 and was substantially completed in June 2015.

MWRD / PBC Energy Efficiency Program

A preliminary feasibility study was completed to assess opportunities for implementing ECMs across Metropolitan Water Reclamation District (MWRD) wastewater treatment plant buildings. Three ESCO's analyzed the Terrance O'Brien Wastewater Treatment Plant in Skokie, Illinois. Based on their feasibility analyses, an MWRD evaluation committee recommended that MWRD

proceed with the next phase of the planning process. In March 2014, the MWRD Board of Commissioners granted approval for the PBC to lead a full audit process. One ESCO was selected to perform Investment Grade Audits of all MWRD treatment plant buildings. The 40% complete audit results, presented in December 2014, confirmed significant opportunities for Energy Conservation Measures (ECMs.) The final Investment Grade Audit Report was submitted to senior MWRD executives in April 2015. The PBC is expected to receive MWRD and PBC board approval in August 2015 to proceed with the implementation of a \$14 million projectConstruction activities are expected to be completed in the first quarter of 2017.





2015 Q2 PUBLIC BUILDING COMMISSION QUARTERLY STAFF REPORT

6. Economic Sustainability Report







Public Building Commission of Chicago • Richard J. Daley Center • 50 West Washington, Room 200 • Chicago, Illinois 60602 • Tel: 312-744-3090 • Fax:312-744-8005

Q2 MBE/WBE Summary

	Original Contrac	t Value	Paid to Date		
Total Program:	\$13,348,383	39	\$10,659,353.1	8	
MBE Participation:	\$3,255,384.73	24.39%	\$2,854,002.01	26.77%	
WBE Participation	\$2,141,016.89	16.04%	\$2,160,072.78	20.26%	
MBE/WBE Participation:	\$5,396,401.62	40.43%	\$5,014,074.79	47.04%	
Number of Projects Completed: 4 projects					
General Construction (GC) Contracts:	\$1	0,533,942.83	\$8,38	35,162.51	
Job Order Contracts (JOC):		\$851,500.18	\$573,108.80		
Professional Service (PS) Contracts:	\$1,962,940.38		\$1,701,081.87		
Total Contract Value:	\$1	3,348,383.39	\$10,659,353.18		
	MBE/WBE Comm	nitments	MBE/WBE Acti	uals	
MBE Participation in GC Contracts:	\$2,483,201.00	23.57%	\$2,237,895.41	26.69%	
MBE Participation in JOC Contracts:	\$223,558.00	26.25%	\$135,908.00	23.71%	
MBE Participation in PS Contracts:	\$548,625.73	27.95%	\$480,198.60	28.23%	
Subtotal MBE	\$3,255,384.73	24.39%	\$2,854,002.01	26.77%	
WBE Participation in GC Contracts:	\$1,355,914.00	12.87%	\$1,444,005.78	17.22%	
WBE Participation in JOC Contracts:	\$274,872.00	32.28%	\$303,646.00	52.98%	
WBE Participation in PS Contracts:	\$510,230.89	25.99%	\$412,421.00	24.24%	
Subtotal WBE	\$2,141,016.89	16.04%	\$2,160,072.78	20.26%	

Comments: Compliance information included for Capital Construction projects achieving substantial completion through the 2nd Quarter of 2015.



Public Building Commission of Chicago • Richard J. Daley Center • 50 West Washington, Room 200 • Chicago, Illinois 60602 • Tel: 312-744-3090 • Fax:312-744-8005

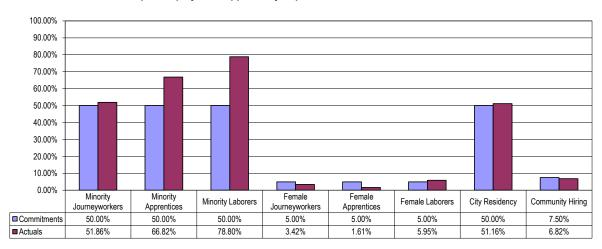
Chicago Children's Advocacy Center Addition

General Construction (GC) Contract: Professional Service (PS) Contracts:		Contract Value \$7,237,100.00 \$1,287,732.72 Paid To I			Paid to Date \$6,328,840.98 \$1,176,019.31 te: \$7,504,860.29		
	Total Contract Value:			Paid To Date:			
		MBE/WBE Commi	tments		MBE/WBE Actuals	3	
MBE Participation in GC Contracts:		\$1,722,580.00	23.80%		\$1,849,327.51	29.22%	
MBE Participation in PS Contracts:		\$311,812.03	24.21%		\$285,697.17	24.29%	
Subtotal MBE		\$2,034,392.03	23.86%		\$2,135,024.68	28.45%	
WBE Participation in GC Contracts:		\$305,182.00	4.22%		\$289,557.04	4.58%	
WBE Participation in PS Contracts:		\$327,026.15	25.40%		\$264,931.00	22.53%	
Subtotal WBE		\$632,208.15	7.42%		\$554,488.04	7.39%	
Total MBE/WBE Participation		\$2,666,600.18	31.28%	<u></u>	\$2,689,512.72	35.84%	

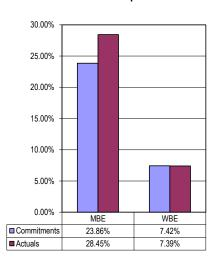
		Contract		MBE		MBE		WBE		WBE	
Type of Work	Contractor/Consultant	Value	Paid To Date	Commitments	%	Actuals	%	Commitments	%	Actuals	%
Construction	IHC Construction	\$7,237,100.00	\$6,328,840.98	\$1,722,580.00	23.80%	\$1,849,327.51	29.22%	\$305,182.00	4.22%	\$289,557.04	4.58%
Geotechnical Services	ECS Midwest, LLC	\$11,968.00	\$10,230.00	\$0.00	0.00%	\$0.00	0.00%	\$4,600.00	38.44%	\$3,840.00	37.54%
Project Management	Rise Group	\$176,142.20	\$176,142.20	\$44,035.55	25.00%	\$84,336.89	47.88%	\$8,807.11	5.00%	\$9,000.87	5.11%
Project Management	Comprehensive Construction Consulting, Inc.	\$20.00	\$20.00	\$20.00	100.00%	\$20.00	100.00%	\$0.00	0.00%	\$0.00	0.00%
Project Management	Ardmore Associates	\$26,722.48	\$26,722.48	\$26,722.48	100.00%	\$26,722.48	100.00%	\$0.00	0.00%	\$0.00	0.00%
Project Management	Cotter Consulting	\$125,060.04	\$125,060.04	\$0.00	0.00%	\$0.00	0.00%	\$125,060.04	100.00%	\$125,060.04	100.00%
Project Management	Rodriguez & Associates	\$190.00	\$190.00	\$190.00	100.00%	\$190.00	100.00%	\$0.00	0.00%	\$0.00	0.00%
8. Environmental - Reno, Demo	Environmental Group Services	\$5,090.00	\$4,950.50	\$300.00	5.89%	\$720.00	14.54%	\$360.00	7.07%	\$210.00	4.24%
Architect of Record	Holabird & Root	\$657,750.00	\$625,063.00	\$162,570.00	24.72%	\$125,215.00	20.03%	\$120,750.00	18.36%	\$86,585.66	13.85%
Material Testing and Inspection	FTL Flood Testing Laboratories	\$90,049.00	\$46,152.43	\$18,000.00	19.99%	\$5,918.00	12.82%	\$61,249.00	68.02%	\$40,234.43	87.18%
11. Traffic Study	Gewalt-Hamilton Associates, Inc.	\$9,944.00	\$9,496.00	\$0.00	0.00%	\$0.00	0.00%	\$0.00	0.00%	\$0.00	0.00%
12. Commissioning	Primera Engineering	\$50,658.00	\$29,998.80	\$47,398.00	93.56%	\$29,998.80	100.00%	\$2,600.00	5.13%	\$0.00	0.00%
13. Surveying Services	Dynasty Group, Inc.	\$12,100.00	\$12,100.00	\$12,100.00	100.00%	\$12,100.00	100.00%	\$0.00	0.00%	\$0.00	0.00%
Construction Signage	The Blue Print Shoppe, Inc.	\$668.00	\$668.00	\$0.00	0.00%	\$0.00	0.00%	\$0.00	0.00%	\$0.00	0.00%
15. Environmental - Category A, B, C	Weaver Boos Consultants	\$111,371.00	\$102,910.86	\$476.00	0.43%	\$476.00	0.46%	\$3,600.00	3.23%	\$0.00	0.00%
16. Printing Services	Springer Blue Print Services Inc.	\$10,000.00	\$6,315.00	\$0.00	0.00%	\$0.00	0.00%	\$0.00	0.00%	\$0.00	0.00%
	Subtotals:	\$8,524,832.72	\$7,504,860.29	\$2,034,392.03	23.86%	\$2,135,024.68	28.45%	\$632,208.15	7.42%	\$554,488.04	7.39%



Equal Employment Opportunity Report - IHC Construction



^{*}The above chart shows this project's current payment application information. Final calculations of assessed Liquidated Dam ages will be determined at contract closeout.*





Public Building Commission of Chicago • Richard J. Daley Center • 50 West Washington, Room 200 • Chicago, Illinois 60602 • Tel: 312-744-3090 • Fax:312-744-8005

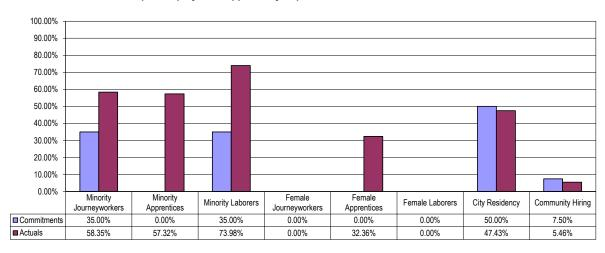
Turf Field by NTA

	Co	ntract Value		F	Paid to Date	
	\$		\$2,056,321.53			
		\$552,613.96		\$427,271.38 \$2,483,592.91		
Total Contract Value:	\$	3,849,456.79	Paid To Date:			
	MBE/WBE Commi	tments		MBE/WBE Actuals	5	
	\$760,621.00	23.07%		\$388,567.90	18.90%	
	\$129,740.00	23.48%		\$104,760.00	24.52%	
	\$890,361.00	23.13%		\$493,327.90	19.86%	
	\$1,050,732.00	31.87%		\$1,154,448.74	56.14%	
	\$180,374.74	32.64%		\$144,660.00	33.86%	
	\$1,231,106.74	31.98%		\$1,299,108.74	52.31%	
	\$2,121,467.74	55.11%		\$1,792,436.64	72.17%	
	Total Contract Value:	\$\text{Total Contract Value:} \tag{MBE/WBE Commin \text{\$\frac{\text{\$760,621,00}{\text{\$129,740.00}}}} \tag{8890,361.00} \tag{\$1,050,732.00} \tag{\$180,374.74} \tag{\$1,231,106.74}	MBE/WBE Commitments \$760,621.00 23.07% \$129,740.00 23.48% \$890,361.00 23.13% \$1,050,732.00 31.87% \$180,374.74 32.64% \$1,231,106.74 31.98%	\$3,296,842.83 \$552,613.96 Total Contract Value: **MBE/WBE Commitments \$760,621.00 23.07% \$129,740.00 23.48% \$890,361.00 23.13% \$1,050,732.00 31.87% \$180,374.74 32.64% \$1,231,106.74 31.98% **Total Contract Value: **Paid To Date: **Paid To Date: **Paid To Date: **All To Date: **Paid To Dat	\$3,296,842.83 \$2 \$552,613.96	

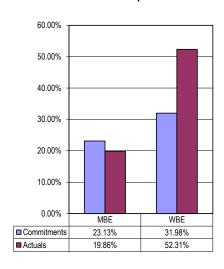
		Contract		MBE		MBE		WBE		WBE	
Type of Work	Contractor/Consultant	Value	Paid To Date	Commitments	%	Actuals	%	Commitments	%	Actuals	%
Construction	Kee Construction	\$3,296,842.83	\$2,056,321.53	\$760,621.00	23.07%	\$388,567.90	18.90%	\$1,050,732.00	31.87%	\$1,154,448.74	56.14%
Environmental A,B,C	Carnow, Conibear & Associates	\$221,925.00	\$129,201.50	\$29,423.00	13.26%	\$12,942.00	10.02%	\$151,974.24	68.48%	\$116,259.50	89.98%
Project Management	Ardmore Associates, LLC	\$6,440.00	\$6,440.00	\$6,440.00	100.00%	\$6,440.00	100.00%	\$0.00	0.00%	\$0.00	0.00%
 Project Management 	Cotter Consulting	\$13,069.50	\$13,069.50	\$0.00	0.00%	\$0.00	0.00%	\$13,069.50	100.00%	\$13,069.50	100.00%
Project Management	Comprehensive Construction Consulting, Inc.	\$20.00	\$20.00	\$20.00	100.00%	\$20.00	100.00%	\$0.00	0.00%	\$0.00	0.00%
Project Management	Rodriguez and Associates, Inc.	\$250.00	\$250.00	\$250.00	100.00%	\$250.00	100.00%	\$0.00	0.00%	\$0.00	0.00%
Printing Services	Chicago Print Group	\$1,041.31	\$1,041.31	\$0.00	0.00%	\$0.00	0.00%	\$0.00	0.00%	\$0.00	0.00%
Surveying Services	DB Sterlin Consultants, Inc.	\$8,540.00	\$8,540.00	\$8,540.00	100.00%	\$8,540.00	100.00%	\$0.00	0.00%	\$0.00	0.00%
Design Architect	Hitchcock Design Group	\$230,850.00	\$204,008.82	\$62,400.00	27.03%	\$56,383.00	27.64%	\$0.00	0.00%	\$0.00	0.00%
10. Signage	Impact Signs	\$955.00	\$955.00	\$0.00	0.00%	\$0.00	0.00%	\$0.00	0.00%	\$0.00	0.00%
Material Testing	INTERRA, Inc.	\$23,860.00	\$21,378.00	\$22,667.00	95.00%	\$20,185.00	94.42%	\$1,193.00	5.00%	\$1,193.00	5.58%
12. Geotechnical Services	SEECO Consultants	\$31,525.15	\$28,229.25	\$0.00	0.00%	\$0.00	0.00%	\$0.00	0.00%	\$0.00	0.00%
13. Traffic Study	Terra Engineering	\$14,138.00	\$14,138.00	\$0.00	0.00%	\$0.00	0.00%	\$14,138.00	100.00%	\$14,138.00	100.00%
	Subtotals:	\$3,849,456.79	\$2,483,592.91	\$890,361.00	23.13%	\$493,327.90	19.86%	\$1,231,106.74	31.98%	\$1,299,108.74	52.31%



Equal Employment Opportunity Report - Kee Construction



^{*}The above chart shows this project's current payment application information. Final calculations of assessed Liquidated Damages will be determined at contract closeout.*





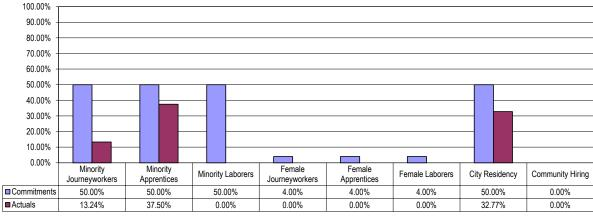
Public Building Commission of Chicago • Richard J. Daley Center • 50 West Washington, Room 200 • Chicago, Illinois 60602 • Tel: 312-744-3090 • Fax:312-744-8005

Woodson Regional Library Lighting and Ceiling

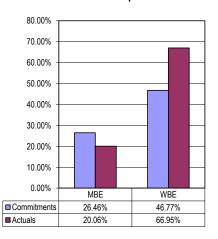
		Co	ontract Value		Pa	aid to Date
Job Order Contract (JOC):				\$441,584.27		
Professional Service Contract (PS):			\$11,990.00		\$	11,990.00
	Total Contract Value:		\$587,759.87	Paid To Date:	\$4	53,574.27
		MBE/WBE Commi	itments		MBE/WBE Actuals	
MBE Participation in JOC Contracts:		\$143,558.00	24.93%		\$79,014.00	17.89%
MBE Participation in PS Contracts:		\$11,990.00	2.08%		\$11,990.00	2.72%
Subtotal MBE		\$155,548.00	26.46%		\$91,004.00	20.06%
WBE Participation in JOC Contracts:		\$274,872.00	47.74%		\$303,646.00	68.76%
WBE Participation in PS Contracts:		\$0.00	0.00%		\$0.00	0.00%
Subtotal WBE		\$274,872.00	46.77%		\$303,646.00	66.95%
Total MBE/WBE Participation		\$430,420.00	73.23%		\$394,650.00	87.01%

		Contract		MBE		MBE		WBE		WBE	
Type of Work	Contractor/Consultant	Value	Paid To Date	Commitments	%	Actuals	%	Commitments	%	Actuals	%
JOC - Renovation	Leopardo Companies	\$575,769.87	\$441,584.27	\$143,558.00	24.93%	\$79,014.00	17.89%	\$274,872.00	47.74%	\$303,646.00	68.76%
Project Management	Comprehensive Construction Consulting, Inc.	\$11,990.00	\$11,990.00	\$11,990.00	100.00%	\$11,990.00	100.00%	\$0.00	0.00%	\$0.00	0.00%
	Subtotals:	\$587,759.87	\$453,574.27	\$155,548.00	26.46%	\$91,004.00	20.06%	\$274,872.00	46.77%	\$303,646.00	66.95%

Equal Employment Opportunity Report - Leopardo Companies, Inc.



^{*}JOC is a Term Agreement with MBE/WBE compliance determined at the end of the Agreement. Each Task Order, however, is monitored with MBE/WBE goals and/or EEO provisions.*





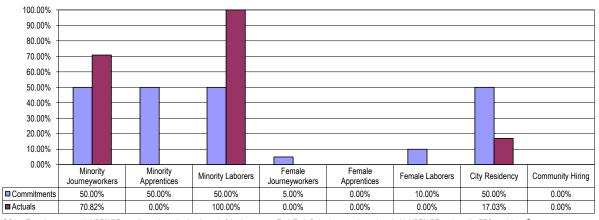
Public Building Commission of Chicago • Richard J. Daley Center • 50 West Washington, Room 200 • Chicago, Illinois 60602 • Tel: 312-744-3090 • Fax:312-744-8005

CPL YOUmedia Renovations

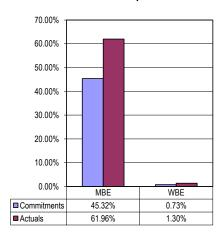
Job Order Contract (JOC): Professional Service (PS) Contracts:		\$275,730.31 \$110,603.70 \$386,334.01		Paid to \$131,52 \$85,80		
Total Contract Value:		Paid To Date:		\$217,325.71		
	MBE/WBE Commi	tments		MBE/WBE Actuals	3	
MBE Participation in JOC Contracts:	\$80,000.00	29.01%		\$56,894.00	43.26%	
MBE Participation in PS Contracts:	\$95,083.70	85.97%		\$77,751.43	90.62%	
Subtotal MBE	\$175,083.70	45.32%		\$134,645.43	61.96%	
WBE Participation in JOC Contracts:	\$0.00	0.00%		\$0.00	0.00%	
WBE Participation in PS Contracts:	\$2,830.00	2.56%		\$2,830.00	3.30%	
Subtotal WBE	\$2,830.00	0.73%		\$2,830.00	1.30%	
Total MBE/WBE Participation	\$177,913.70	46.05%	<u> </u>	\$137,475.43	63.26%	


		Contract		MBE		MBE		WBE		WBE	
Type of Work	Contractor/Consultant	Value	Paid To Date	Commitments	%	Actuals	%	Commitments	%	Actuals	%
JOC - Renovation	F.H. Paschen/S.N. Nielsen, Inc.	\$275,730.31	\$131,524.53	\$80,000.00	29.01%	\$56,894.00	43.26%	\$0.00	0.00%	\$0.00	0.00%
Architect of Record	Interactive Design Architects	\$56,000.00	\$39,158.23	\$54,500.00	97.32%	\$39,158.23	100.00%	\$0.00	0.00%	\$0.00	0.00%
Project Management	Ardmore Associates	\$37,086.20	\$37,086.20	\$37,086.20	100.00%	\$37,086.20	100.00%	\$0.00	0.00%	\$0.00	0.00%
Project Management	Comprehensive Construction Consulting, Inc.	\$340.00	\$340.00	\$340.00	100.00%	\$340.00	100.00%	\$0.00	0.00%	\$0.00	0.00%
5. Project Management	Cotter Consulting	\$2,830.00	\$2,830.00	\$0.00	0.00%	\$0.00	0.00%	\$2,830.00	100.00%	\$2,830.00	100.00%
Environmental Reno/Demo	Environmental Group Services	\$14,347.50	\$6,386.75	\$3,157.50	22.01%	\$1,167.00	18.27%	\$0.00	0.00%	\$0.00	0.00%
	Subtotals:	\$386,334.01	\$217,325.71	\$175,083.70	45.32%	\$134,645.43	61.96%	\$2,830.00	0.73%	\$2,830.00	1.30%

Equal Employment Opportunity Report - F.H. Paschen/S.N. Nielsen, Inc.



^{*}JOC is a Term Agreement with MBE/WBE compliance determined at the end of the Agreement. Each Task Order, however, is monitored with MBE/WBE goals and/or EEO provisions.*





MBE/WBE Compliance for Professional Administrative Services (1/1/15 to 6/30/15)

Public Building Commission of Chicago • Richard J. Daley Center • 50 West Washington, Room 200 • Chicago, Illinois 60602 • Tel: 312-744-3090 • Fax:312-744-8005

Total
MBE Participation
WBE Participation
MBE/WBE Participation

\$4,770,179.22 \$2,449,510.37 51.35% \$ 461,928.24 9.68% \$2,911,438.61 61.03%

Type of Work	Prime	MBE/WBE Status	Paid to Prime	Subconsultant	MBE/WBE Status	Paid to MBE	MBE %	Paid to WBE %	
Financial Services									
	Bank of America		\$ 30,092.18						
	Bank of New York		\$ 2,040.00						
	Seaway National Bank of Chicago		\$ 4,500.00						
Insurance Broker									
	CS Insurance Strategies	MBE	\$ 4,000.00			\$ 4,000.00	100.00%		
	Willis of Illinois, Inc.		\$ 91,500.00	Owens Group	MBE	\$ 25,620.00	28.00%	0.405.00 7.000	
				J. Cacciatore	WBE			\$ 6,405.00 7.00%	
Legal Services									
	Chapman & Cutler		\$ 5,000.00						
	Neal & Leroy LLC	MBE WBE	\$ 302,697.93 \$ 121,226.46			\$ 302,697.93	100.00%	\$ 121,226.46 100.00%	
	Vander Weele Group LLC	WBE	\$ 121,220.40					\$ 121,226.46 100.00%	
Professional Staffing									
	Accountemps		\$ 11,900.20						
	Brilliant Financial Staffing		\$ 26,832.03						
Program Management - Core	9								
	Ardmore Associates	MBE	\$ 140.00			\$ 140.00	100.00%		
	Comprehensive Construction Consulting, Inc.	MBE	\$ 62,280.00			\$ 62,280.00	100.00%		
	Cotter Consulting	WBE	\$ 27,642.50					\$ 27,642.50 100.00%	
Information Technology									
	Catalyst Consulting Group, Inc.	MBE	\$ 8,220.00			\$ 8,220.00	100.00%		
	Catalyst USA, Inc.		\$ 49,878.67						
	Computer Onsite		\$ 21,262.50 \$ 17,440.00						
	Global Innovative Solutions LCPtracker, Inc.		\$ 17,440.00 \$ 13,750.00						
	NAVEX Global, Inc.		\$ 15,750.00						
	Solfecta		\$ 14,160.00						
	Synapse Networks		\$ 51,540.00						
	Unisys Corporation		\$ 41,718.88						

^{*} This report includes program wide professional administrative services. This report does not include software, hardware, office supplies, utilities, grant related purchases, or information technology licenses and fees.*

MBE/WBE Compliance for Professional Administrative Services (1/1/15 to 6/30/15)



Public Building Commission of Chicago • Richard J. Daley Center • 50 West Washington, Room 200 • Chicago, Illinois 60602 • Tel: 312-744-3090 • Fax:312-744-8005

Type of Work	Prime	MBE/WBE Status	Paid to Prime	Subconsultant	MBE/WBE Status	Paid to MBE	MBE %	Paid to WBE	%
ies Management									
	MB Real Estate Services, Inc.		\$3,861,807.87						
				A & R Janitorial Services	MBE	\$1,964,879.71	50.88%		
				A Perfect Sign	WBE			\$ 2,988.00	0.08%
				Arrow Messenger Service Inc.	WBE			\$ 21.50	0.00%
				Atrium, Inc.	WBE			\$ 10,618.00	0.27%
				Cable Communication	WBE			\$ 71,626.55	1.85%
				Carnow, Conibear & Assoc., LTD	WBE			\$ 6,200.00	0.16%
				Chicago Communications	WBE			\$ 1,447.00	0.04%
				Arem Container & Supply	WBE			\$ 12,734.17	0.33%
				Evergreen Supply	WBE			\$ 11,030.00	0.29%
				Ful-Line Supply, Inc.	WBE			\$ 4,431.25	0.11%
				Gabes Installation	MBE	\$ 51,425.00	1.33%		
				Inter-City Supply	WBE			\$ 551.50	0.01%
				Montel Technologies	MBE	\$ 4,996.00	0.13%		
				Occupational Training & Supply	WBE			\$ 492.00	0.01%
				Pinto Construction Group	MBE	\$ 17,965.50	0.47%		
				Quality & Excellence Pest Control	MBE	\$ 3,124.98	0.08%		
				Star Detective Agency	WBE			\$ 182,239.31	4.72%
				Terrazzo & Concrete Equip Srvc.	MBE	\$ 4,161.25	0.11%		
				Triad Consulting	WBE			\$ 2,275.00	0.06%
				Subtotal		\$2,046,552.44	52.99%	\$ 306,654.28	7.94%
						¥=,••=,••=		,	
	Grand To	otal	\$4,770,179.22			\$2,449,510.37	51.35%	\$ 461,928.24	9.68%

^{*} This report includes program wide professional administrative services. This report does not include software, hardware, office supplies, utilities, grant related purchases, or information technology licenses and fees.*